Digging Up Dinosaurs

=



Activities by Cherry Carl and Paula Peterson Illustrated by Ron Leishman

https://www.teacherspayteachers.com/Store/Ron-Leishman-Digital-Toonage

All Rights Reserved.

Cherry Carl 5099 Curriers Road Arcade, NY 14009

The classroom teacher may reproduce copies of the activities on this CD for individual classroom use. The reproduction in whole or in part for an entire school or school system is strictly prohibited. No part of this CD may be transmitted in any form without written permission from the author.

Proceeds from the sales of this CD are dedicated to establishing and maintaining a scholarship fund and to the support of literacy for children and teachers.



Dinosaur Words

dinosaur	extinct	tail
enormous	swamp	roar
prehistoric	teeth	horn
carnivore	fossil	egg
herbivore	spikes	nests
enemies	bones	dig
scientist*	discover	hunt



Books to Roar About!

Boynton, Sandra. Oh My Oh My Oh Dinosaurs (Board Book) Carrick, Carol and Carrick, Donald. Patrick's Dinosaurs Freedman, Claire and Cort, Ben. Dinosaurs Love Underpants. Hoff, Syd. Danny and the Dinosaur (Series) Most, Bernard. If the Dinosaurs Came Back. Pfister, Marcus and James, J. Allison. Dazzle the Dinosaur. Schnetzler, Pattie. Ten Little Dinosaurs Picture Book (Wiggle Eyes) Yolen, Jane. How Do Dinosaurs Clean Their Rooms? (Series) Yolen, Jane. How Do Dinosaurs Love Their Dogs? Yolen, Jane and Teague, Mark. How Do Dinosaurs Say Goodnight? Yolen, Jane. How Do Dinosaurs Say I Love You?

Now Serving Swamp Salad!

This writing project's outcome is a friendly, but persuasive, letter that is a reflection on the **thoughts** and **feelings** of an herbivore. The teacher should guide the children through the writing process for this project, discussing how an herbivore might convince a carnivore to choose to eat salads instead of other dinosaurs. (Illustrate and put together as a book called <u>Now Serving Swamp Salad</u>.) Dear Carnivore,

Have you ever tasted swamp salad? You're in for a

crunchy treat! Let me tell you all about it!

(example of beginning of friendly letter)

Leaping Lizards!

Many common physical education activities may be renamed with dinosaur names and related titles. Use your imagination!

Stegosaurus Climbing: Pretend to climb s Stegosaurus back by climbing the slide on the playground.

Walking on a Dino's Back: Pretend to be walking on the back of a dinosaur. Set up the balance beam and practice walking forwards and backwards.


Dino, May I? This game is played like the traditional Mother, May I? game.

Carnivores and Herbivores: This game is played like the Fox and the Hens.

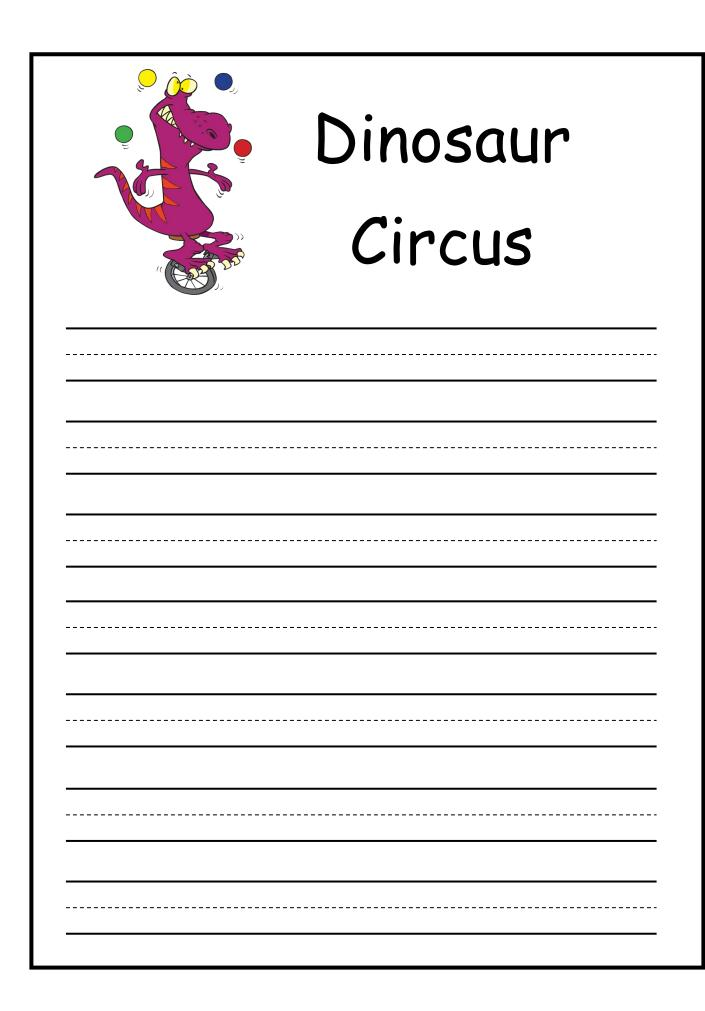
Egg Toss: It is suggested that you used hard boiled eggs! You may also use the eggs for an egg carry using spoons.

Dinosaur Stomp: Dancing with the dinosaurs


You're a Winner!








Dinosaur Jobs



Use the three graphics to create cards or shape books. Reproduce for your children on card stock and place white bond behind for usable inside pages. Use a matching colored sheet of card stock for the back. Staple on the left side and cut out all the sheets together to form a book.








Memory Game


Duplicate the cards on light colored card stock and laminate for durability. Be sure to play this game with your students in small groups (2 or 3) before allowing them to play independently.

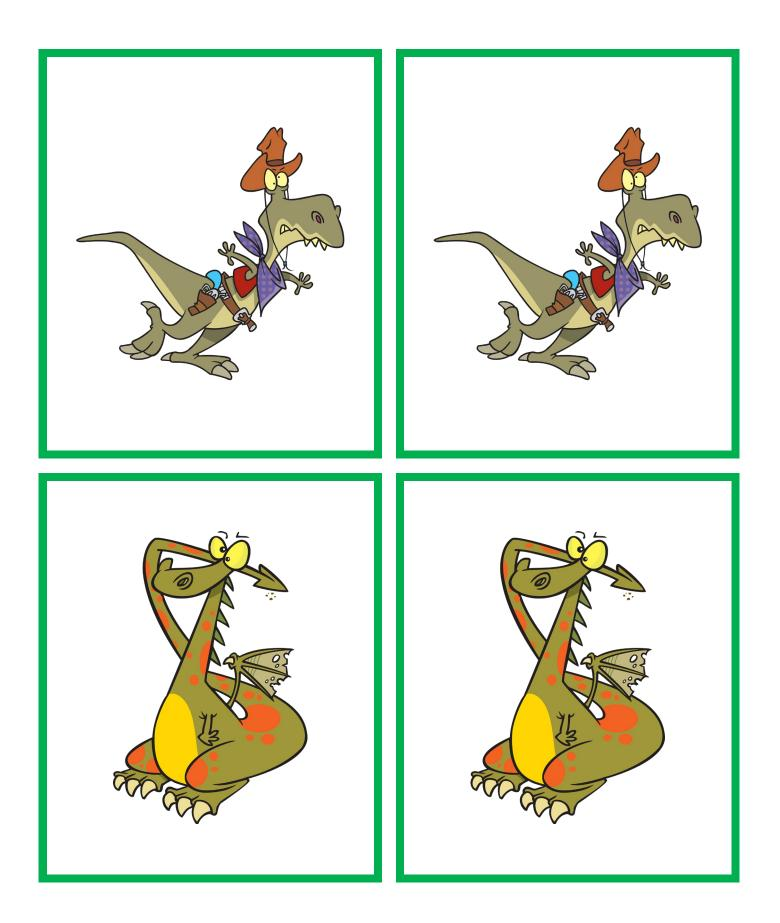
The purpose of this game is to make pairs following the traditional Memory or Concentration rules. The winner is the one with the most pairs. Children just love to play and to count the number of cards they accumulate during a game.










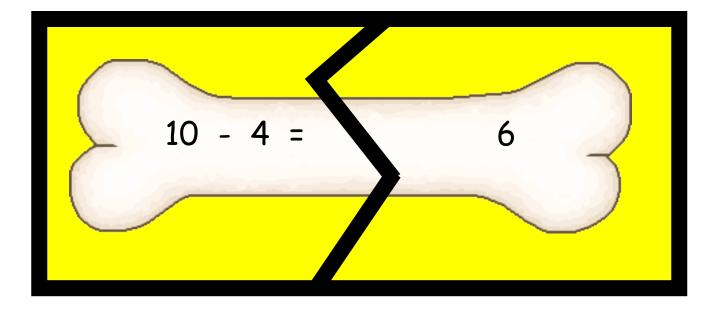


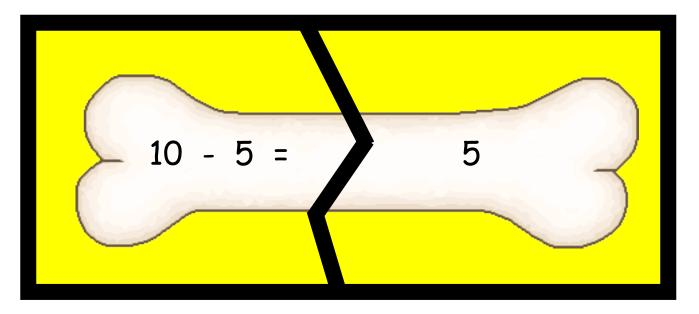


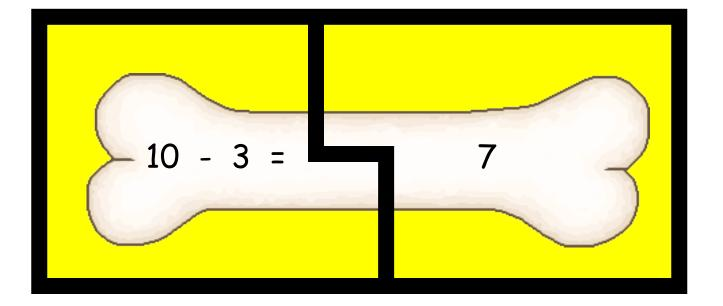


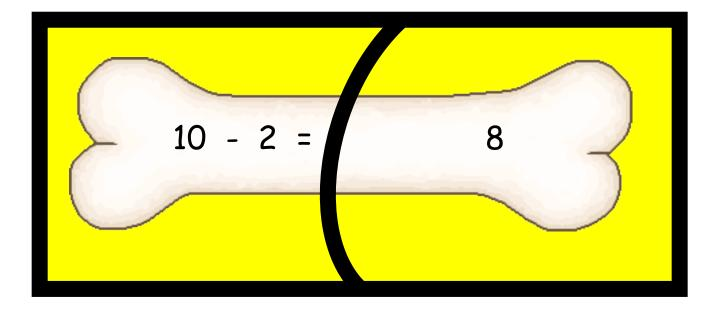


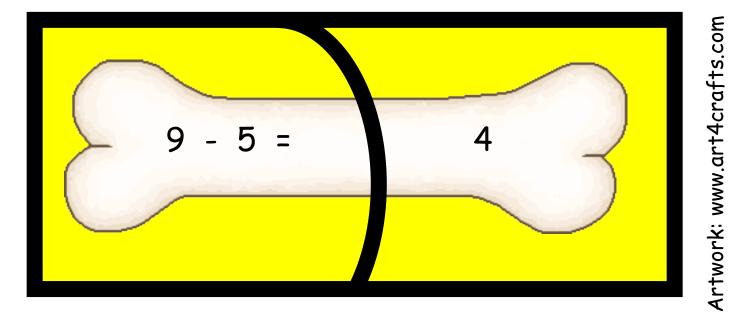


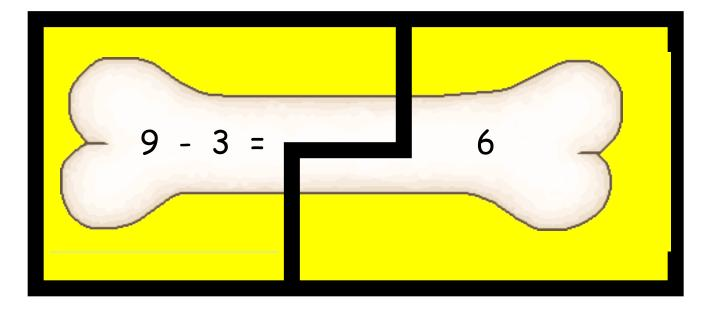


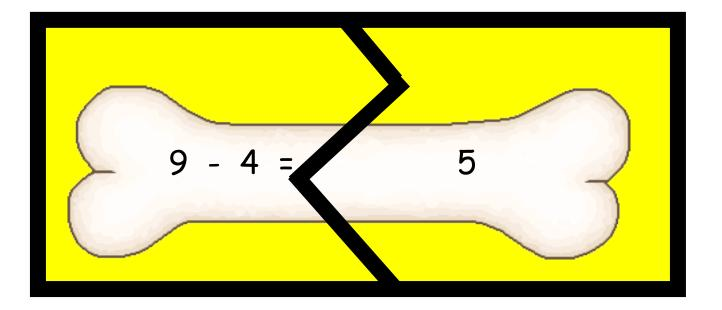


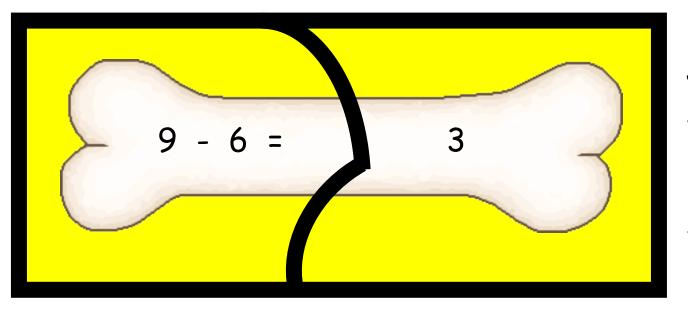


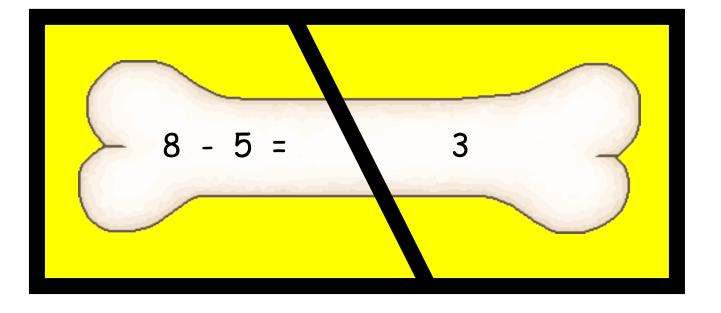


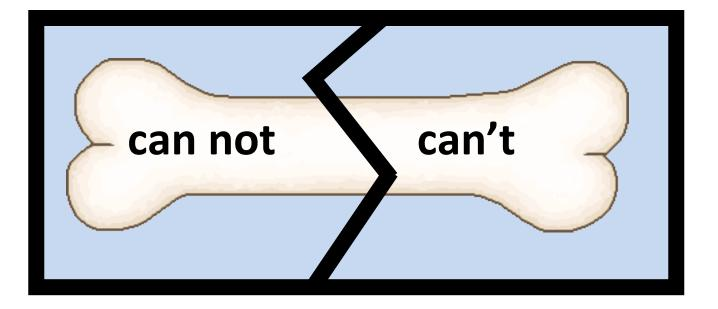


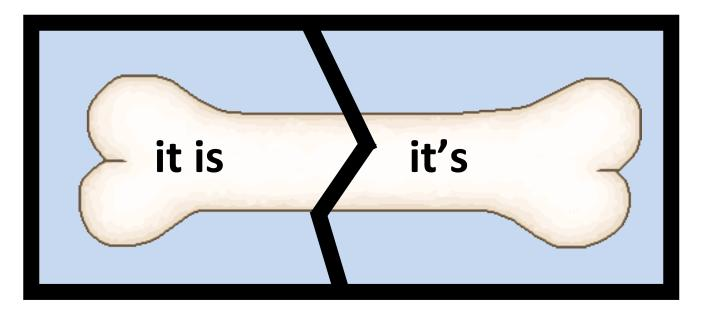


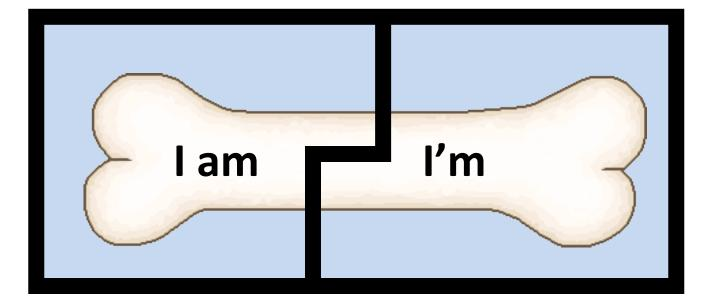


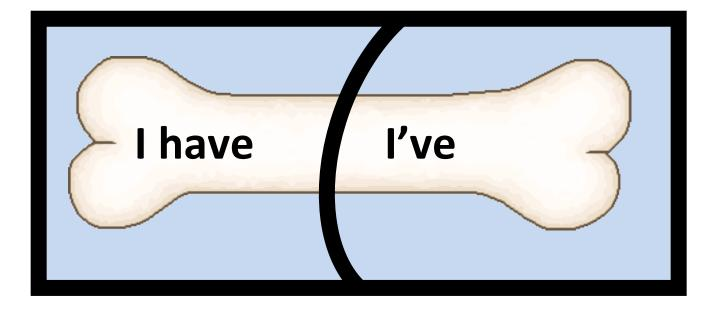


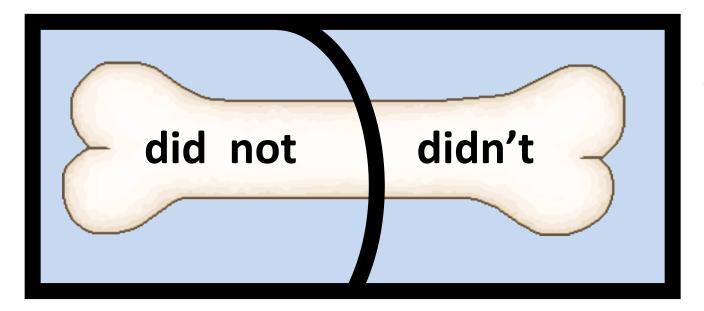


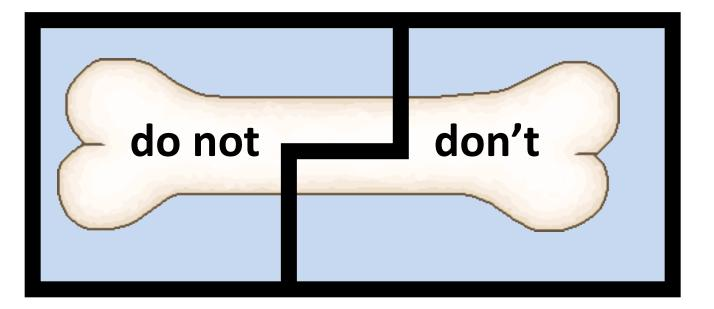


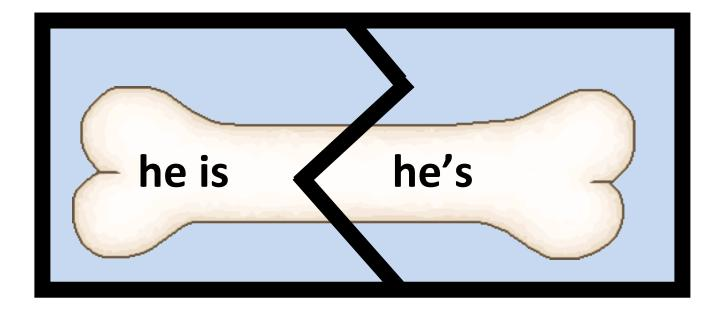


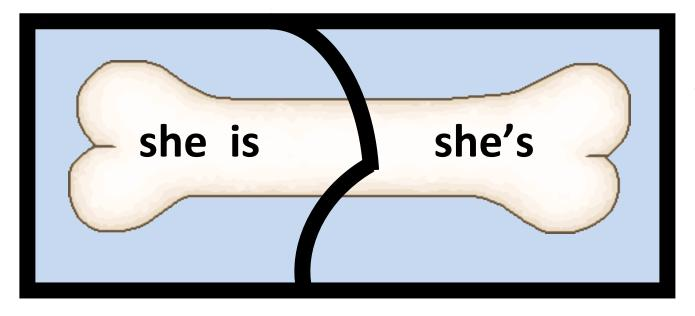


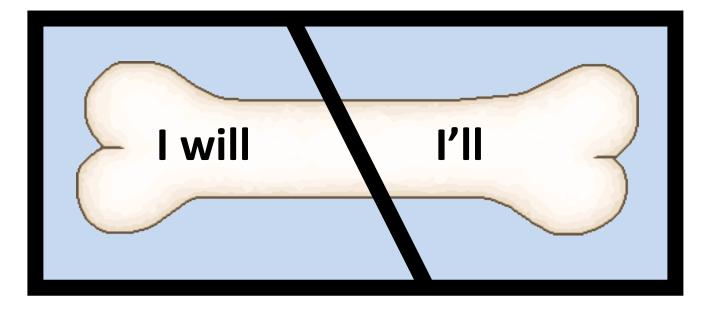




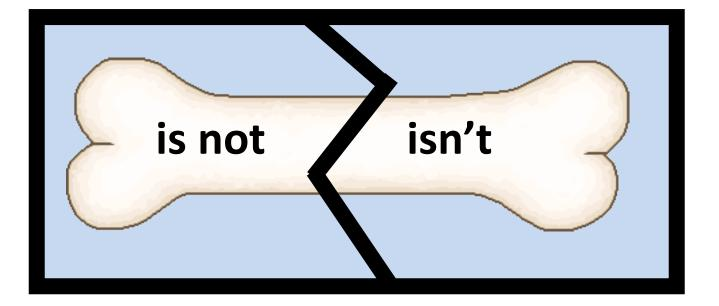


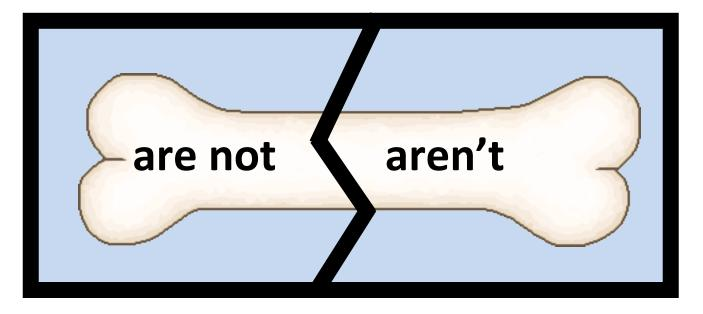


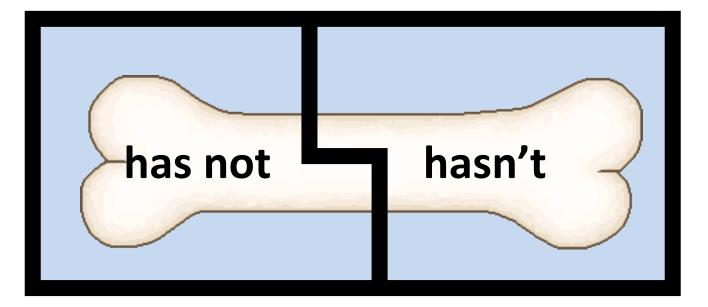


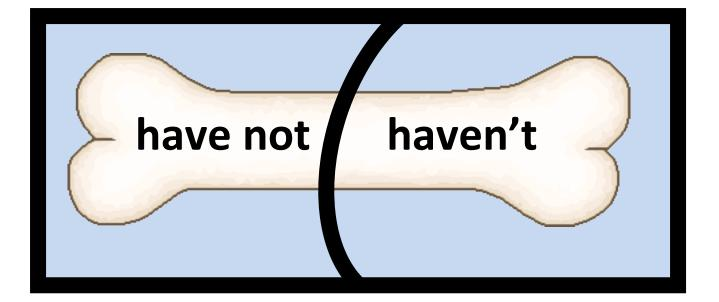


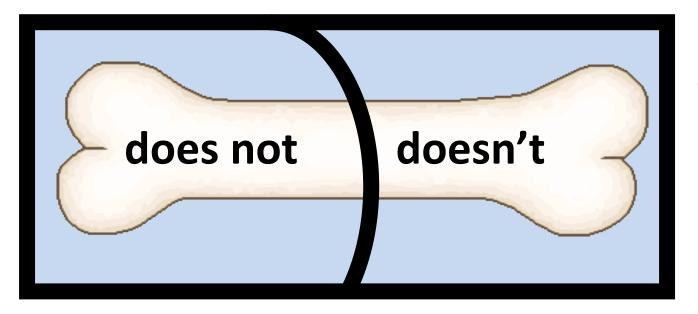
Artwork: www.art4crafts.com

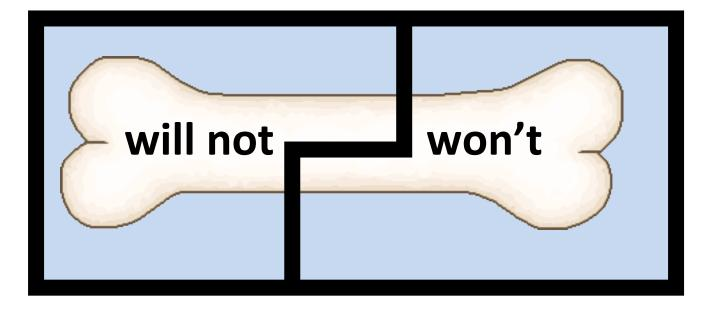


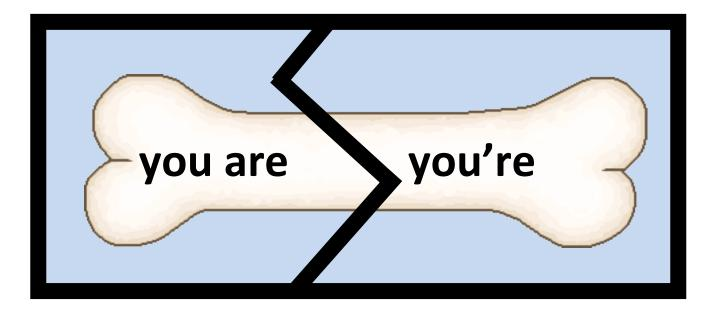


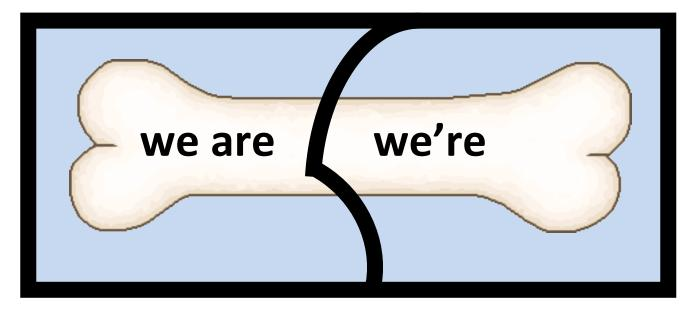


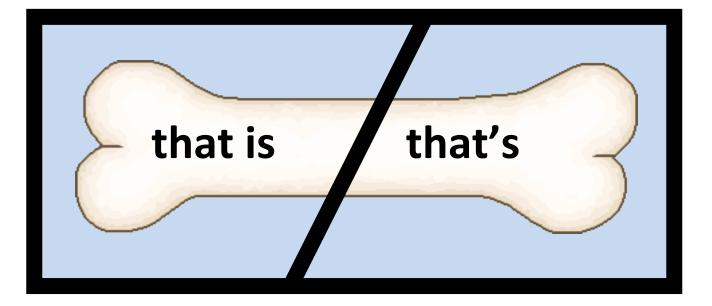


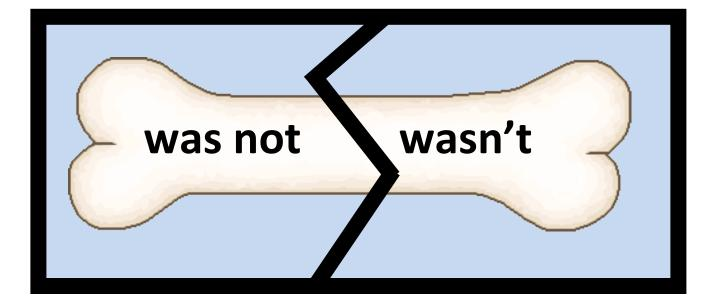


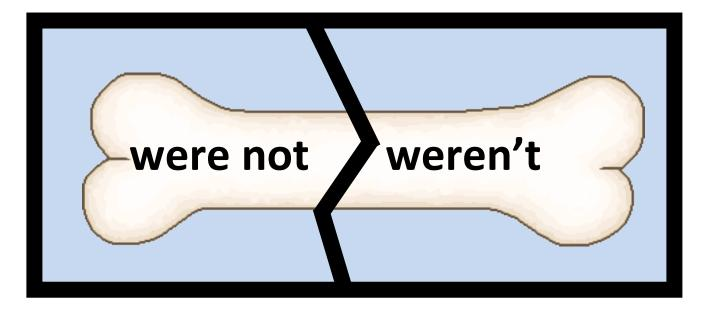


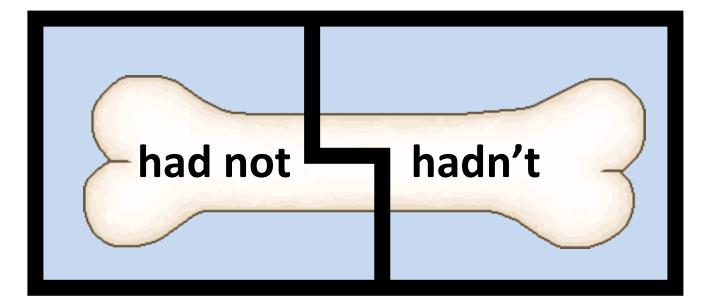


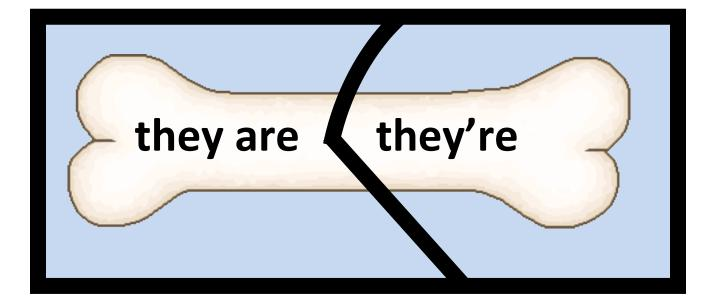





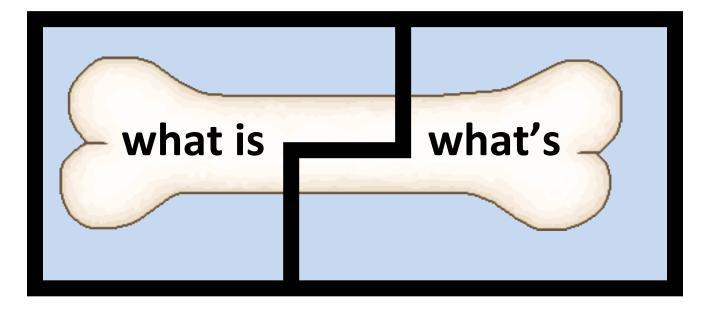












Practice Pages



Sing a Super Sentence!

Use this interactive strategy to teach your students the art of building super sentences, singing a song and reading independently.

Materials needed:

Butcher paper or chart paper Red, green, pink and blue markers (or 4 colors of your choice)

Procedure:

Divide the chart paper into four columns with the following headings: **adjectives** (describing words), **nouns**, **verbs** (action words) and **prepositional phrases** (where? when?)

Select your topic (i.e., dinosaurs) and ask students to generate/brainstorm words to fit into each column.

Adjectives	Nouns	Verbs	Prepositional Phrases
gray	dinosaur	stomped	across the swamp
brown		roared	into the trees
scary		Chased	after his lunch
hungry		wallowed	in the mud

Sing a super sentence: Begin with "The" or "A", add two adjectives, one noun, one verb and one prepositional phrase and sing to the tune of *The Farmer in the Dell*. (Point to each new word or phrase.)

Ex. The brown, hungry dinosaur

The brown, hungry dinosaur

The brown, hungry dinosaur wallowed in the mud.

Extension: Students may write and illustrate super sentences in their journals by following a pattern:

The

Digging Up Dinosaurs ABC Order

1	2	3	4
5	6	7	8
9	10	11	12

swamp	fossil	scientist	extinct
carnivore	enormous	dinosaur	teeth
discover	prehistoric	roar	herbivore

Rhyme Time!

Read each word and listen for the ending sound.

Find and paste three words that rhyme with each word.

roar	bone	spike
2		

bike	chore	groan
phone	like	soar
your	known	strike

Digging	Up
Dinosal	irs

~~~	
11TIE:	
Author:	
Ellustrator:	
Publisher:	

Select and read a nonfiction book about dinosaurs. Choose one dinosaur to highlight in your report.

- What is the correct spelling and pronunciation of this particular dinosaur?
- Describe the dinosaur, including its weight, size, color, etc. Draw a picture of the dinosaur to scale and include a scale drawing of man beside it to show the vast difference in size.
- Describe its natural habitat and use a world map to indicate the location of diggings where its remains have been found.
- What natural enemies and dangers did this dinosaur face during its lifetime and what means did it have to protect itself?
- What does the author give as the reason for this animal's demise and eventual extinction?
- Explore other resources (museums, encyclopedias, filmstrips, the Internet, etc.). Compile all of your information into an oral presentation. You may choose to prepare a mini-mural, a replica made of clay or wood, or a diorama as visual aids in your report.



### Digging Up Dinosaurs Sentence Writing Activity Directions


Duplicate the pictures and writing sections on the following pages. Cut them apart on the dotted lines. Provide each small group or table with one section for each student.


The children look at the picture and develop a good strong descriptive sentence, making sure to use proper spelling, capitalization and punctuation. Remind them to read it back to themselves to make sure that it makes sense.


When everyone in the group has written their sentences, they cut the picture and sentence apart. They line the pictures up in random order so that everyone can see them. Each student takes a sentence to read aloud (not their own) and the group tries to match it to the correct picture.

Alternative activity #1: Have the students write good questions to go with the pictures and follow the activity directions.

Alternative activity #2: Use a follow up to a lesson on writing leads or beginning sentences that will hook and grab the reader's attention.







# Word Search



d	i	n	Ο	S	۵	u	r	Z	р
h	0	r	n	р	У	k	j	†	r
e	e	×	†	i	n	С	†	۵	e
r	n	f	e	k	u	q		i	h
b	0	0	e	e	j	Z	У		i
i	r	S	†	S	W	۵	m	р	S
V	m	S	h	I	q	r	u	У	†
0	0	i	n	e	S	†	r	Z	0
r	u	I	j	9	k	n	0	j	r
e	S	Z	У	9		j	۵	k	i
С	۵	r	n	i	V	0	r	e	С

dinosaur	tail	roar	swamp	extinct
enormous	fossil	egg	teeth	horn
prehistoric	nest	spikes	herbivore	carnivore

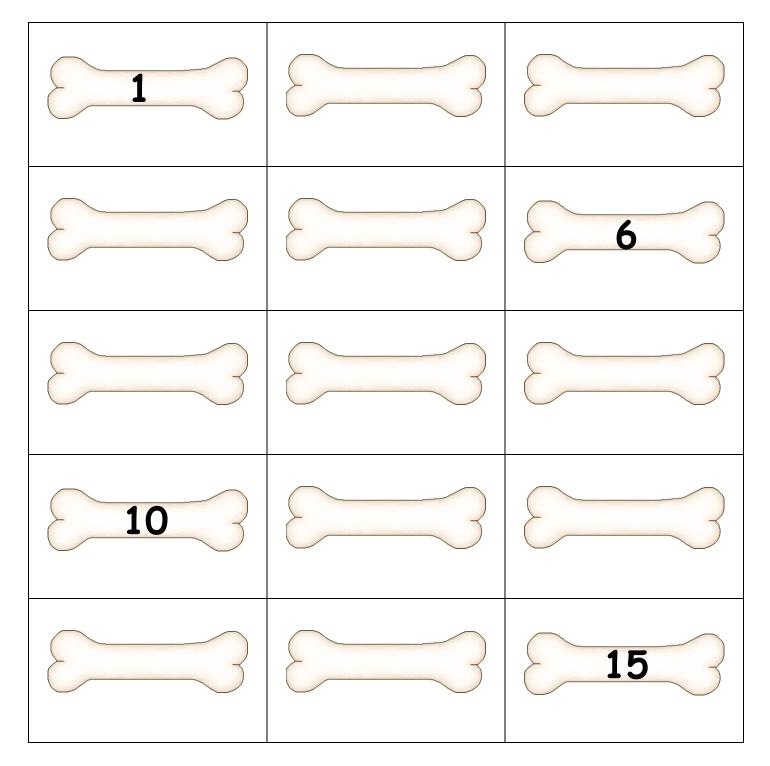


## Cloze the Gap!

Read the following sentence. Use words from the *dinosaur* word bank to fill in the blanks and make sense. Reread your sentences to double check your choices!

1.	Dinosaurs lived	_ times.				
2.	Most of them w					
3.	Meat eaters were called					
4.	The plant eate	rs were calle	.d			
5.	The carnivores	had very sh	arp		<u> </u> .	
6.	Dinosaurs laid	their	in			
7.	Some dinosaur:	s had		_for protec	tion.	
8.	Scientists find	dinosaur				
9.	Some dinosaur:	s lived in a _		·		
10.	Why did dinose	iurs	at the c	thers?		
11.	Dinosaurs are 1	10W	·			
		Dinosa	ur Word	Bank		
	prehistoric eggs spikes fossils herbive					
	enormous	extinct	teeth	nests	carnivores	
	swamp	roar				

#### Dinosaur Bones



# Read and Do!

Title:	
Author:	
Characters:	
Write 2 sen	tences about the story:
Did you like	the story? Why or why not?

This was a Book to Roar About!					
You should read					
It was written by					
I think you'll like it because					


### This was a Book to Roar About!

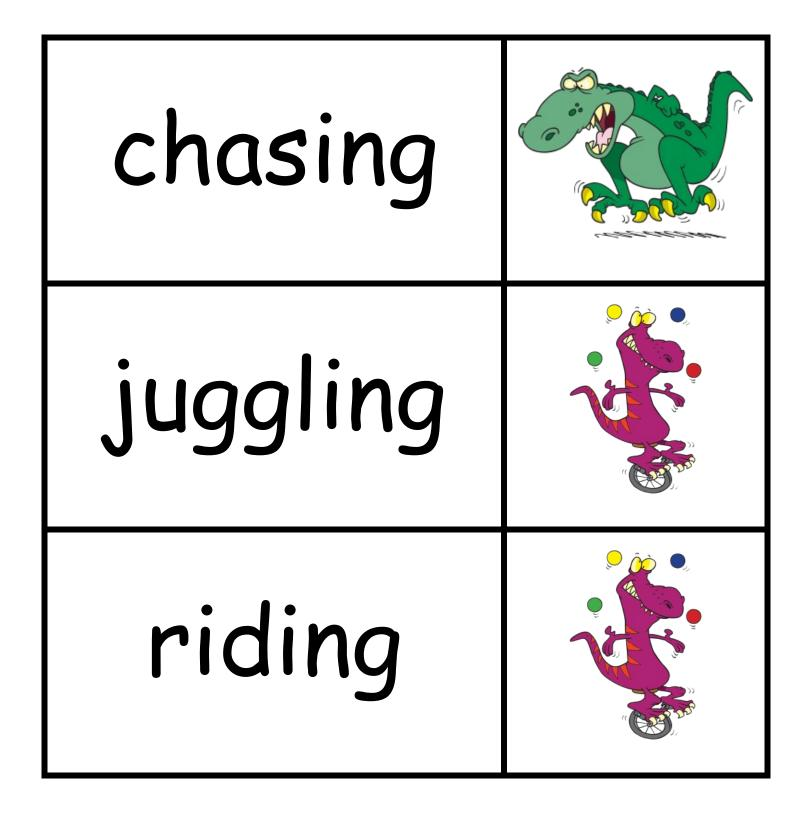
_____.

You should read


It was written by _____.

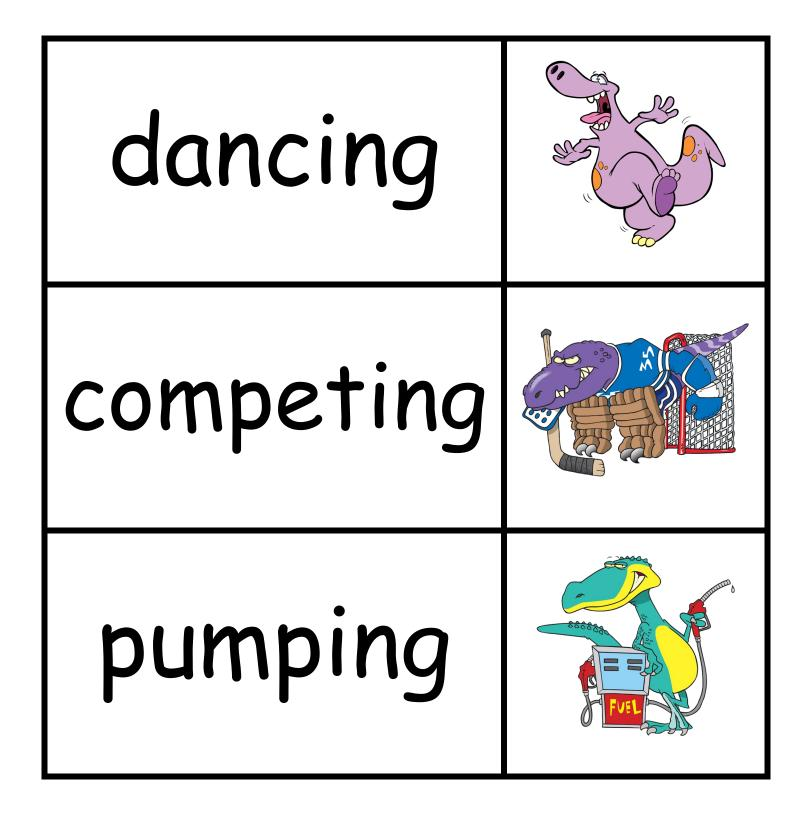
I think you'll like it because _____

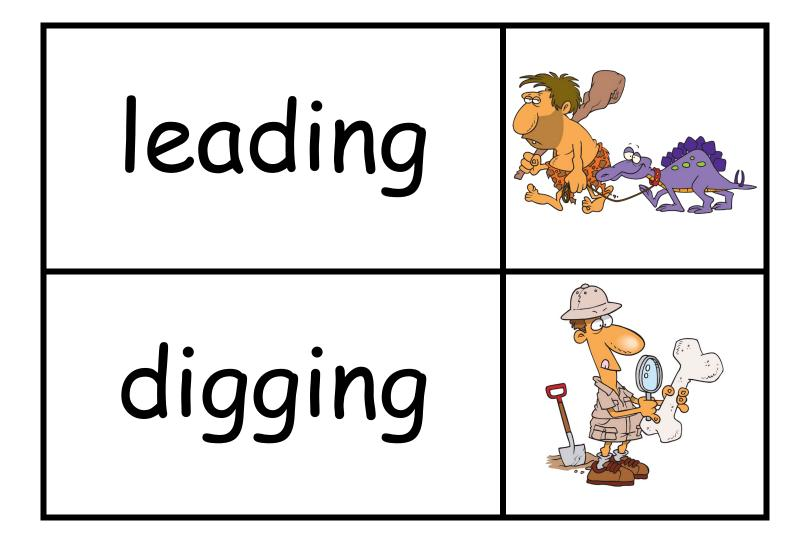


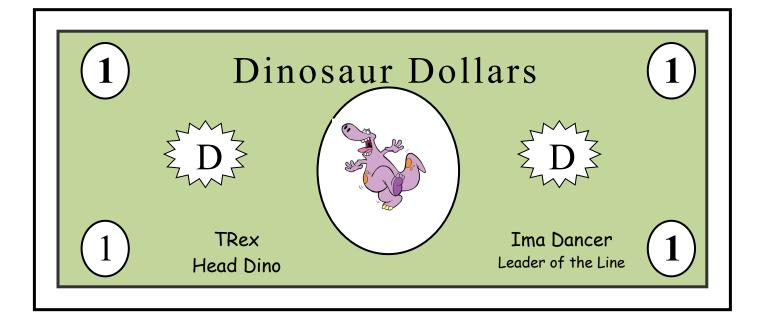


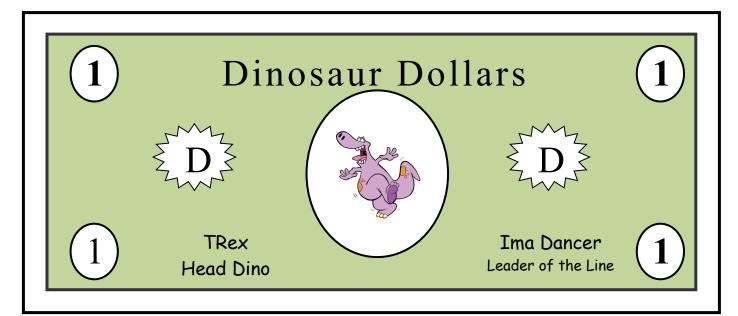


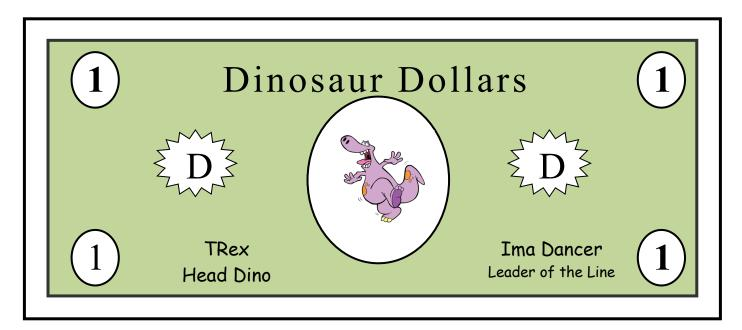


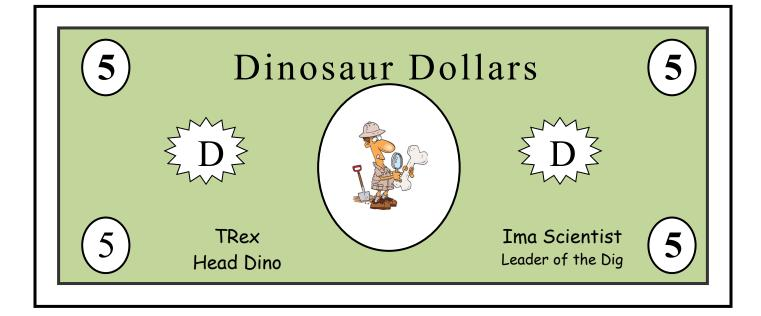





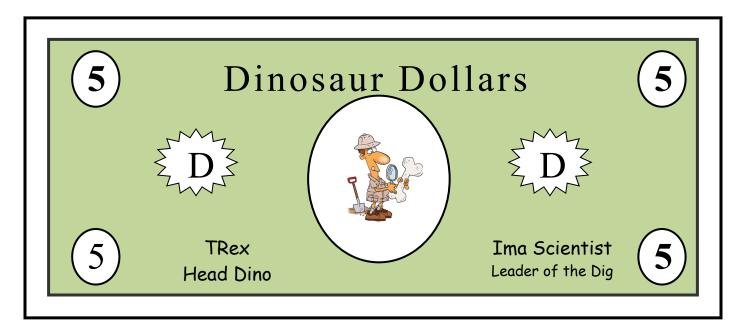


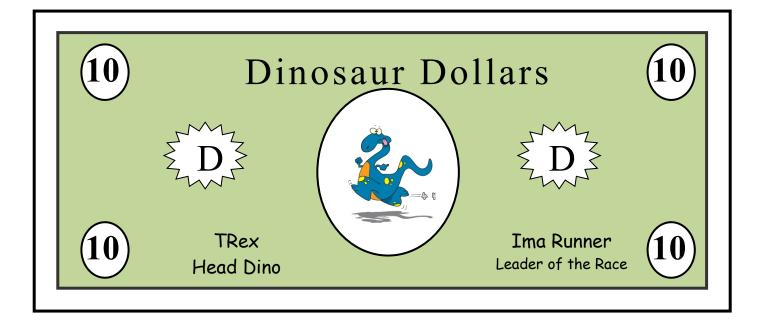


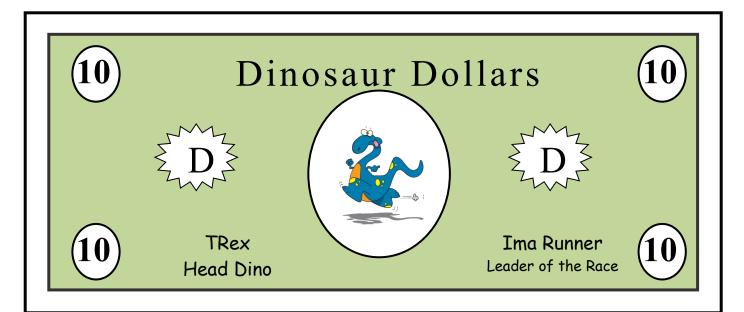


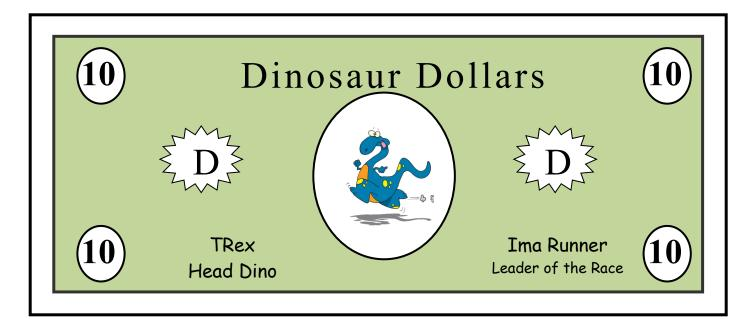


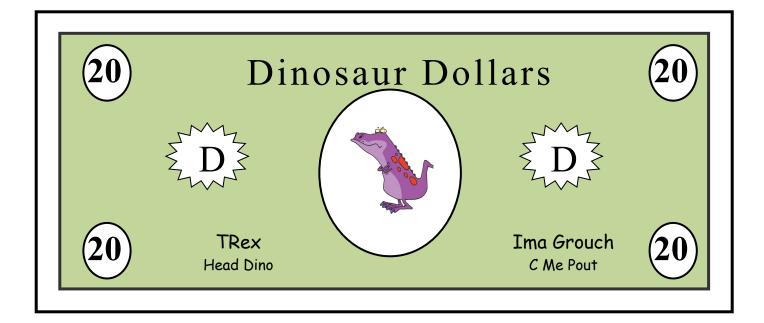


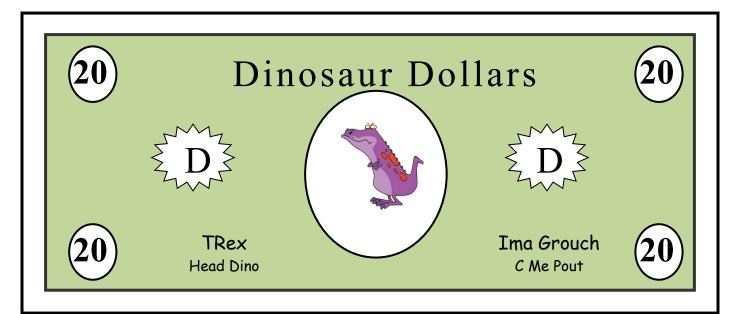


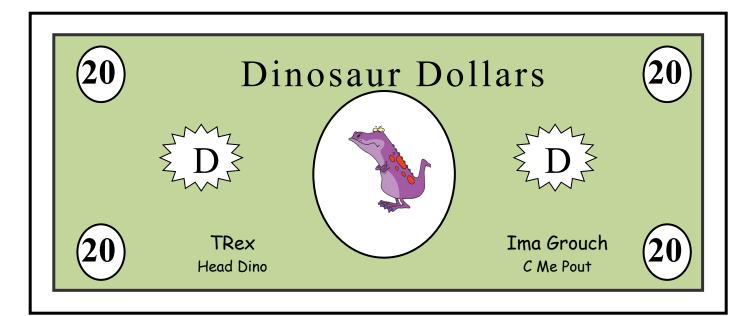










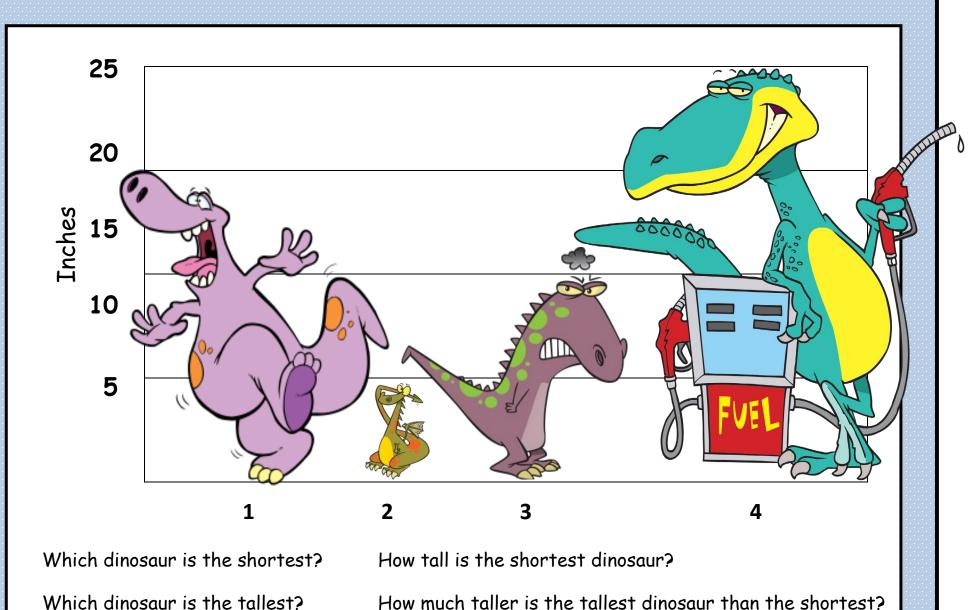


## Dino Dimes




Super Dino!

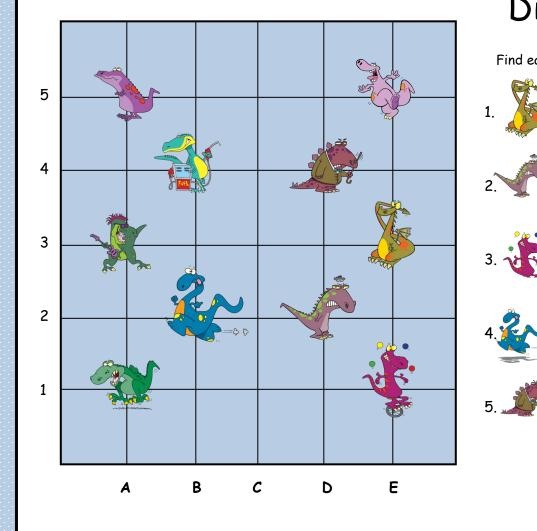
Super Dino!



How tall is the tallest dinosaur?

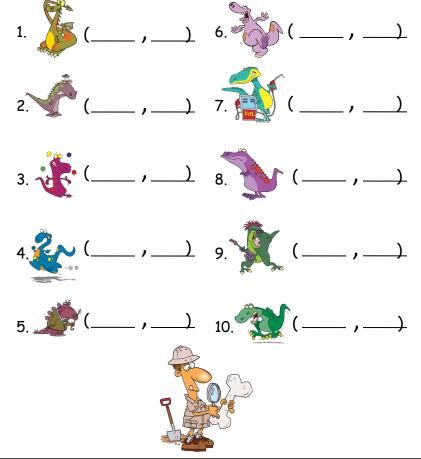
How much taller is the tallest dinosaur than the shortest? Number the dinosaurs in order from shortest to tallest.

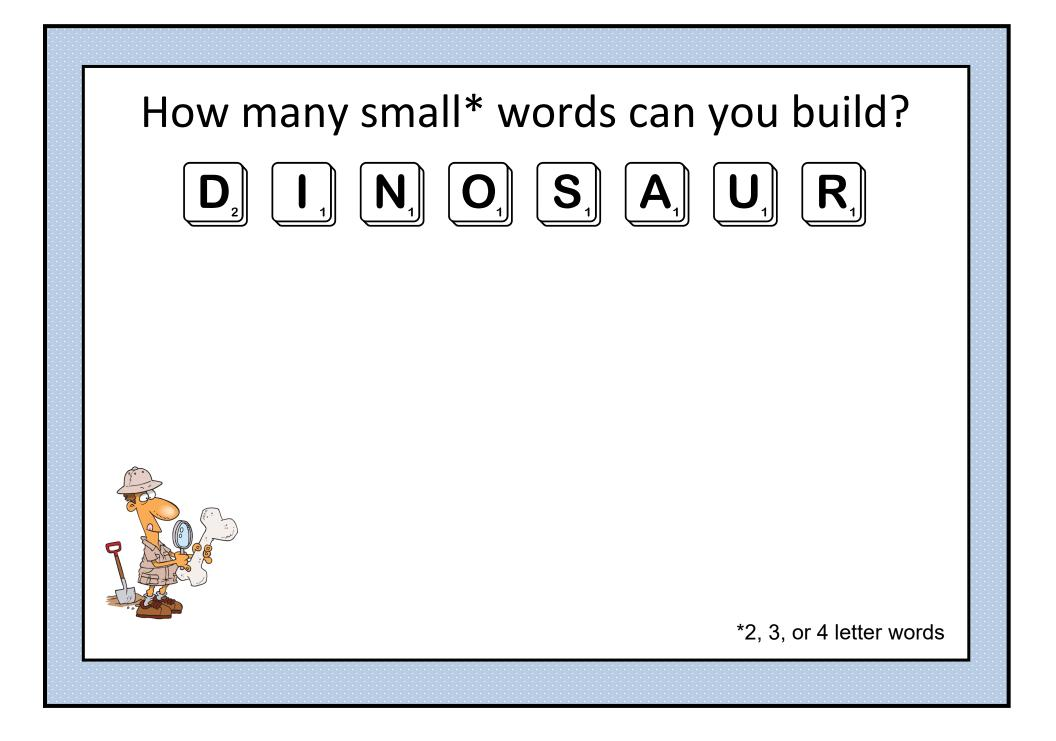




### Digging Up Dinosaurs!

Find each picture on the grid. Write the letter and number.



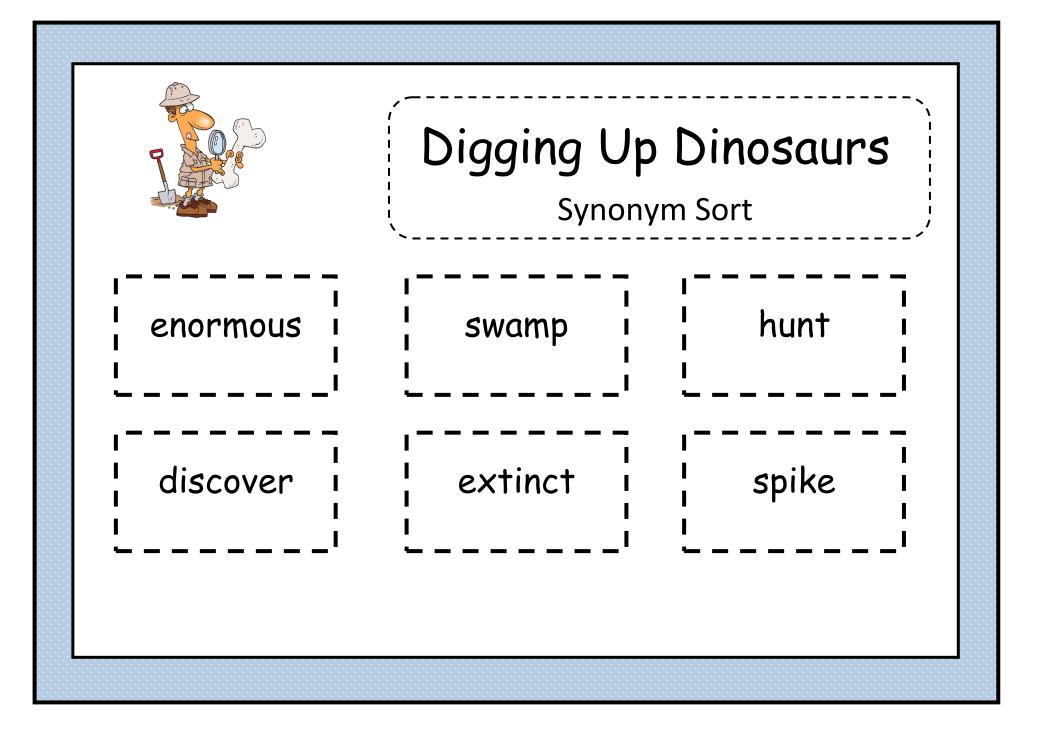


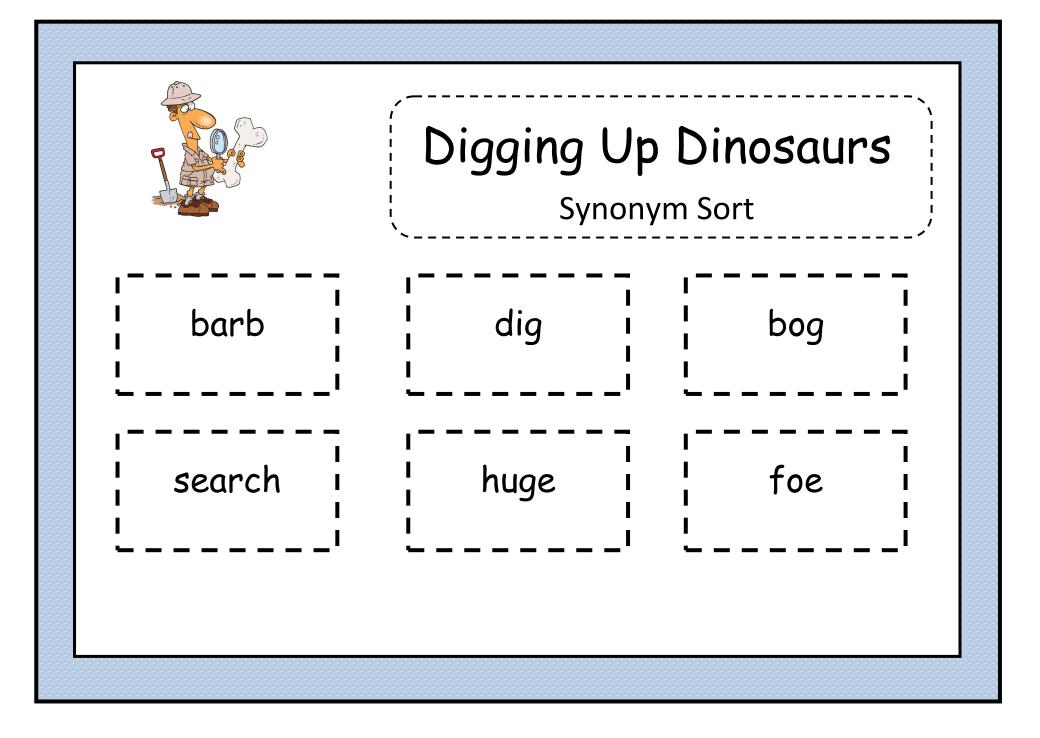
## Word Building Answer Key: dinosaur

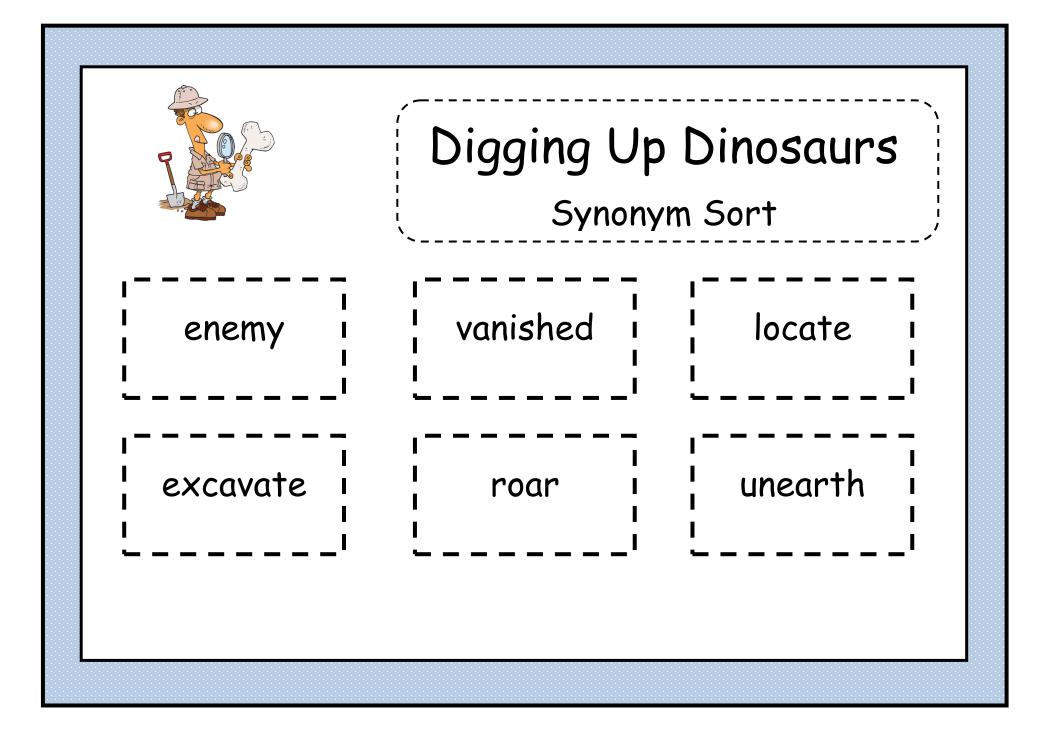
ad	ado	rad	ados	raid	soar
an	ads	ran	aids	rain	soda
as	aid	rid	aim	rids	sour
do	air	rod	airs	rind	undo
in	and	run	arid	road	urns
is	din	sad	dino	rods	
no	duo	sin	duos	ruin	
on	nod	sir	iron	runs	
or	nor	sod	nods	said	
SO	oar	son	oars	sand	
US	our	sun	ours	sari	

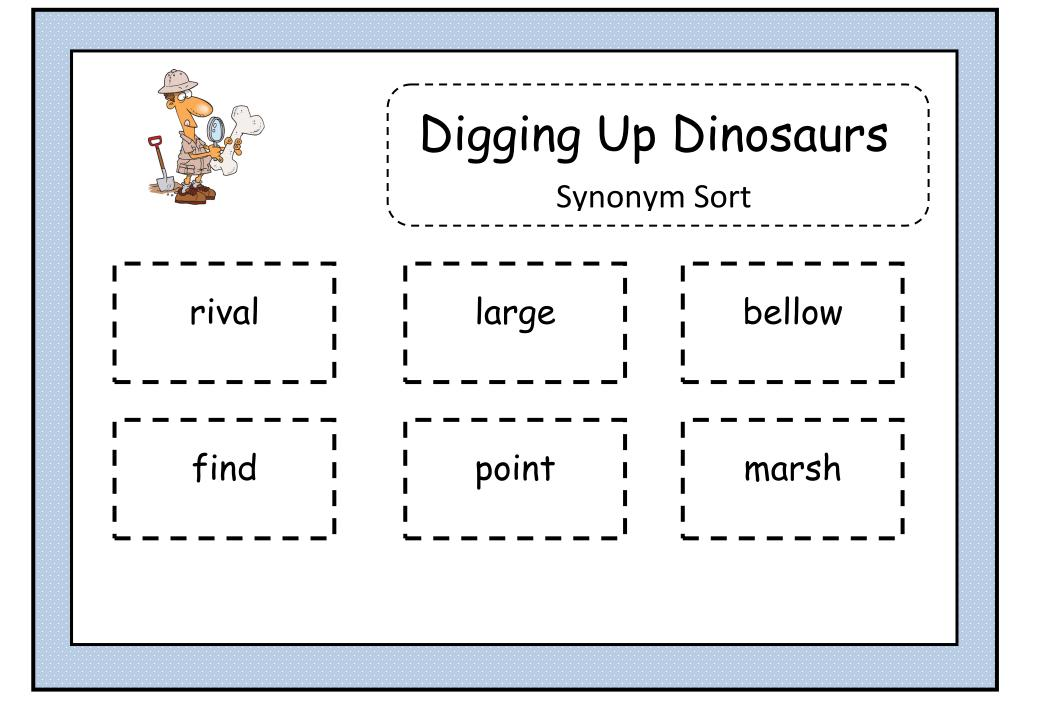
Digging Up Dinosaurs Synonym Sort Pocket Chart Activity


Directions: Duplicate activity materials (dinosaur word cards) on cardstock and laminate for durability. Store word cards in an envelope with the above label attached. Children sort dinosaur words by matching synonyms. Some are sets of three (example: swamp, bog, marsh)





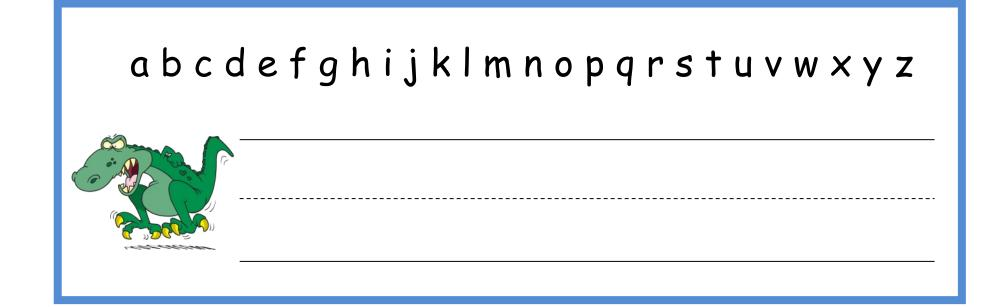




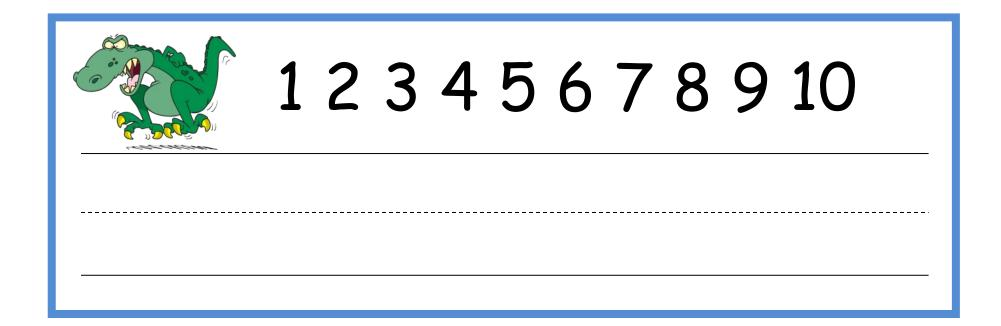


This was a SUPER book!

This was a SUPER book!



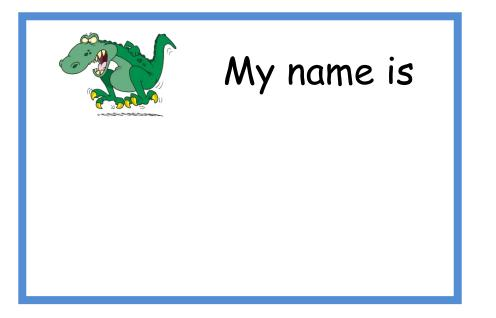
# abcdefghijklmnopqrstuvwxyz





# 







### My name is

