Tallest or Shortest? (Let's talk about measurement!)




Developed by Cherry Carl and Paula Peterson, 2013 Images©art4crafts.com

Tallest or Shortest?

(Suggestions for Thematic Measurement Activities)

- 1. Reproduce multiple copies of the mats on cardstock.
- 2. Laminate for durability.
- 3. Use as a literacy center activity to reinforce oral language and vocabulary development.
- 4. Encourage children to work in pairs to discuss and confirm their answers.
- 5. Option: measure pictures by height and/or width.
- 6. Option: use as a teacher directed activity in small groups or as a SMART Board® lesson.
- 7. Cut out and sort pictures on the empty mat provided.

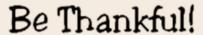



Which picture is the shortest?
Which picture is the tallest?
How tall is the tallest picture?

How tall is the shortest picture?

How much taller is the tallest picture than the shortest?

Number the pictures in order from shortest to tallest.





Which picture is the tallest? ____ How tall is the shortest picture?____

How tall is the tallest picture?____ Which picture is the shortest?____

How much taller is the tallest picture than the shortest?____

Write the letters of the pictures in order from shortest to tallest.___

How many centimeters?

(Measure each picture to the nearest centimeter.)



Shortest to Tallest Sorting Mat

