
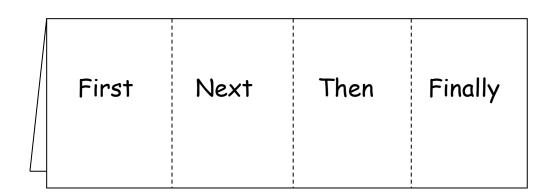
THE RAINBOW FISH SPECIAL PROJECTS



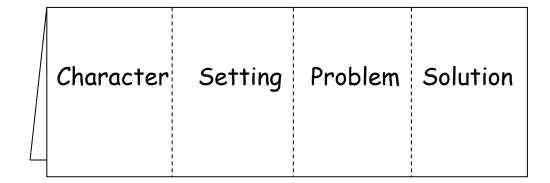
Developed by Cherry Carl
Illustrated by Ron Leishman

You'll Flip Over These!

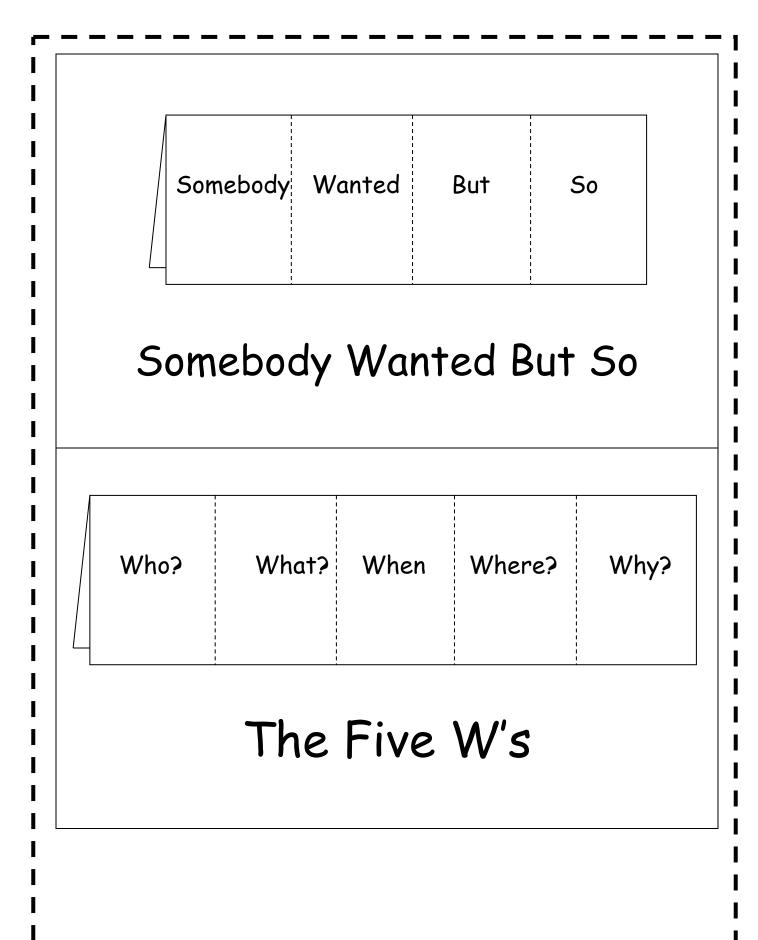
(Flip Books for summarizing and retelling)



First, Next, Then, Finally



Character, Setting, Problem and Solution







Wanted



But . . .



Somebody

Somebody named Rainbow Fish had beautiful, shiny, sparkling scales that all the other admired.



Wanted

A little blue fish wanted just one sparkling scale from Rainbow Fish.



But

But Rainbow Fish | So Rainbow Fish said no until the ! followed the Starfish told him advice of the to go and see the octopus and wise octopus.



So

shared his scales.



Somebody

Wanted

But

So

Sample

Who, What, When, Where, Why and How?

Draw and write ideas for narrative/ story summary.

Who	
What	
When	
Where	
Why	
How	

Flap Book for Report Writing

Why?

- *Use Flap Books to teach organizational skills for report writing.
- *Facilitate paragraph writing with main idea and detail sentences.
- *Limit copying too much information from sources such as encyclopedias and the Internet.
- *Use a low risk method for learning how to do research.
- *Eliminate lost note cards!

How?

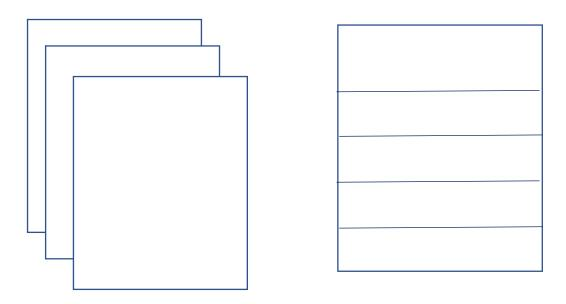
- *Student chooses the selected book. In this case, it is The Rainbow Fish.
- *Provide a pre-folded flap book for the student. Student writes the title on the top flap.
- *Student uses small Post-It Notes to record information/phrases for each flap.
- *Check to make sure that the notes fit each category. It's easy to move one to another flap. No erasing involved!
- *Write a paragraph for each flap. Write a topic sentence.

 Students can arrange the notes in the order they want them to appear in their paragraph.
- *Add artwork behind the completed flap book.
- *Publish the completed summary on the computer and save it to a Super Summaries document file. Print and share.

See the next page for directions on making the flap book.

Directions:

You will need three pieces of white printer paper. Line then up about an inch apart. Fold one end over to create extra flaps. Staple at the top.



The Rainbow Fish by Marc Pfister	
Characters	
Setting	
Problem	
Solution	

Rainbow Fish Flap Book Sample

Students may draw or paint a large character from the story and then put the finished product on it.

Rainbow Fish

What does the Rainbow Fish look like?

Where does the Rainbow Fish live?

Who are the other characters in the story?

What problem does Rainbow Fish have?

What is the solution to Rainbow Fish's problem?

