

# The oom Family Set



Written by Cherry Carl
Illustrated by Ron Leishman
Images©Toonaday.com/Toonclipart.com



#### -oom Word Family List

bloom room

boom zoom\*

broom

doom

gloom

groom

loom

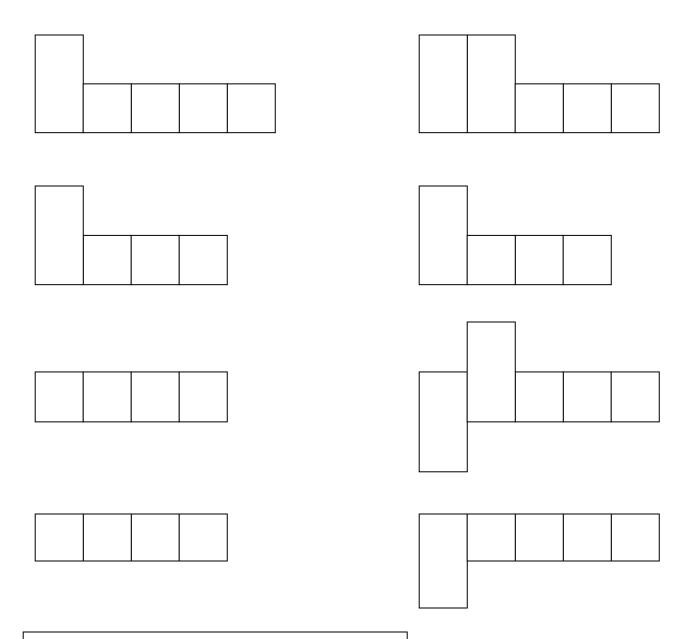
### Cut and Paste: oom



broom	room	
groom	zoom	
boom	gloom	
bloom	kaboom	

	\$ &		Zoom!!
ZA POCH		GIRLS	

### Configuration Station: oom



	Word Bar	ık	
boom zoom loom	groom gloom bloom	broom room	



#### -oom Family: Cloze the Gap!



Read the following sentences, saying the word "zoom" when you come to a blank space. Use words from the oom family to fill in the blanks and make sense. Reread your sentences to double check your choices! Some words might be used twice!

1.	Mom said tha	ıt I have to c	lean my		today.
2.	Flowers		_ in the sp	ring.	
3.	Carpets and l	olankets can	be made on c	ı	
4.	Some things	go together,	like a dustpo	an and a _	
5.	The bride and	d		_cut the w	vedding cake.
6.	During the st	orm we hear	d the		of the thunder.
7.	I couldn't see	e anything in	the		of the dark night.
8.	That race can	r seems to _			around the track.
9.	We have a ne	w computer i	n our		!
10.	Please hang y	our wet towe	els in the		<i>.</i>
11.	A		looks like	e an umbre	lla for a bug!
12.	I was filled w	vith		_when my	friend moved away
		\	Word Bank		
	bloom	room	bamboo	loom	gloom
	groom bathroom	broom	boom	zoom	n mushroom

### Finish and Write

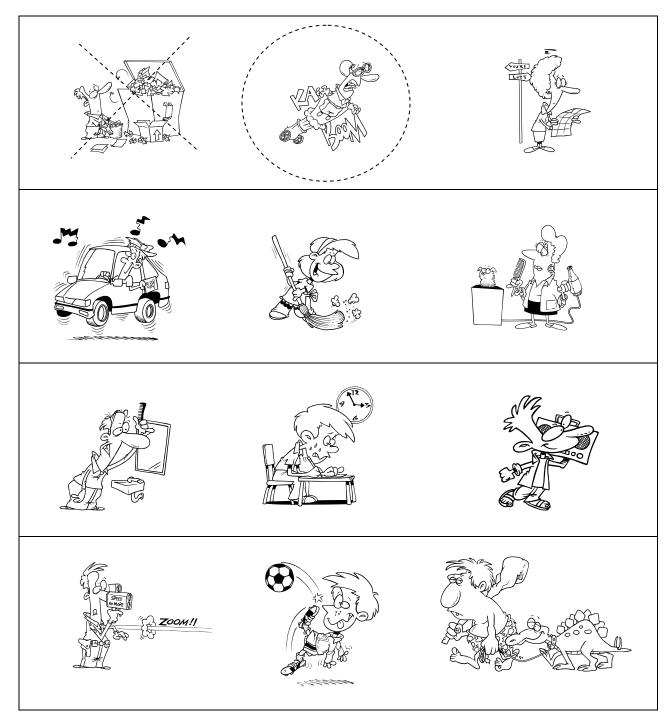


Say the name of each picture. If the picture belongs in the -oom family and rhymes with zoom, add -oom to finish writing the word.

	and the state of t
gr	
Zoom!	
	C C Zoom!

#### X's and O's





Directions for teacher/parent: Students circle each picture that ends with the -oom rime. They make an x on each picture that does not end with the -oom rime.

#### More X's and O's

Zoom!!	3.0	
		GRLS

Directions to teacher/parent: Students circle each picture that ends with the -oom rime and write the word in the box. If the picture does not end with the -oom rime, students make an x over the picture.



# Alphabet Avenue

Place the words below in alphabetical order.

1	7
2	 8
3	9
4	10
5	11
6	12

		WORD	BANK	
gloom	boom	bloom	broom	mushroom
loom	zoom	groom	room	classroom

### More Circle and Write



Say the name of each picture. Read the words and circle the word that names the picture. Write the word under the picture. Make a picture for the last word.

	\$ : D				
broom	boom	gloom	groom	boom	bloom
	ZOOM!I	GRILS		VZA STATE	
<b>Z</b> 00	zoom	room	root	kaboom	carrot
bloom	broom	groom	gloom		
				blo	om

#### oom Word Search



Ь		0	0	m	a		0	0	m
0	С	j	e	f	k	i	h	p	n
0	a	9	r	0	0	m	e	m	f
m	X		n	С	p	W	j	u	У
f	i	0	e	j	k	d	V	S	C
Ь	r	0	0	m	a	0	X	h	e
h	0	m	y	i	f	0	n	r	j
а	0	p	Z	0	0	m	С	0	k
j	m	С	n	e	h	W	i	0	a
С		a	S	S	r	0	0	m	f

broom bloom classroom doom zoom

groom room loom mushroom gloom boom

#### oom Crossword Puzzle



1			2	3			
							4
		5					
	6				7		

#### Across

- 1. a long handled brush for sweeping
- 3. the opposite of bride
- 5. a loud noise
- 6. to move quickly
- 7. space; part of a house

#### Down

- 1. to have flowers
- 2. a plant shaped like an umbrella
- 3. darkness or sadness
- 4. a machine for weaving

	,	Word Bank	
loom bloom room	groom gloom	broom zoom	boom mushroom

#### oom See, Say, Spell and Write

\$ : B	
Zoom!	
	bloom

### Circle and Write



Look at the picture in each box. Circle the word that matches the picture. Write the word on the lines.

1.		broom brim	
2.	Zoom!	zoo zoom	
3.		boom boo	
4.		bunch kaboom	
5.		grim groom	

oom Partner Puzzles

broom

boom

groom

bloom

room



Zoom

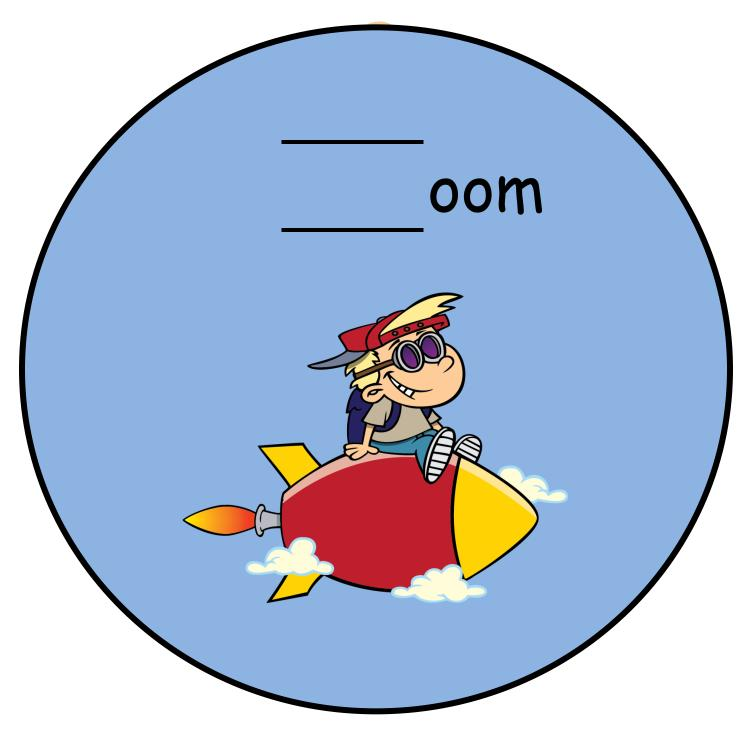


#### Score With Scrabble!

**SCORE** 

	JUURL
B <sub>3</sub> R <sub>1</sub> O <sub>1</sub> O <sub>1</sub> M <sub>3</sub>	
M <sub>3</sub> U <sub>1</sub> S <sub>1</sub> H <sub>4</sub> R <sub>1</sub> O <sub>1</sub> O <sub>1</sub> M <sub>3</sub>	
M <sub>3</sub> U <sub>1</sub> S <sub>1</sub> H <sub>4</sub> R <sub>1</sub> O <sub>1</sub> O <sub>1</sub> M <sub>3</sub> K <sub>5</sub> A <sub>1</sub> B <sub>3</sub> O <sub>1</sub> O <sub>1</sub> M <sub>3</sub>	

## oom Family Word Slide



oom Family Word Slide (Sound Blending)

Print on vellum, cut, and laminate for durability. Cut the top and bottom slits to the left of the rime chunk for the slide. Model proper use for students: blending to form and say new words.

Ы br Z gl

# broom



# gloom



zoom



zoom



# boom



boom



groom



groom



# room



# room



# kaboom



# bloom



#### -oom Words and Pictures for Sorts

-oom Pictures and Words -oom Pictures and Words broom -oom Pictures and Words -oom Pictures and Words gloom -oom Pictures and Words -oom Pictures and Words zoom -oom Pictures and Words -oom Pictures and Words boom

#### -oom Words and Pictures for Sorts

-oom Pictures and Words -oom Pictures and Words boom -oom Pictures and Words -oom Pictures and Words groom -oom Pictures and Words -oom Pictures and Words groom -oom Pictures and Words -oom Pictures and Words room

#### -oom Words and Pictures for Sorts

-oom Pictures and Words

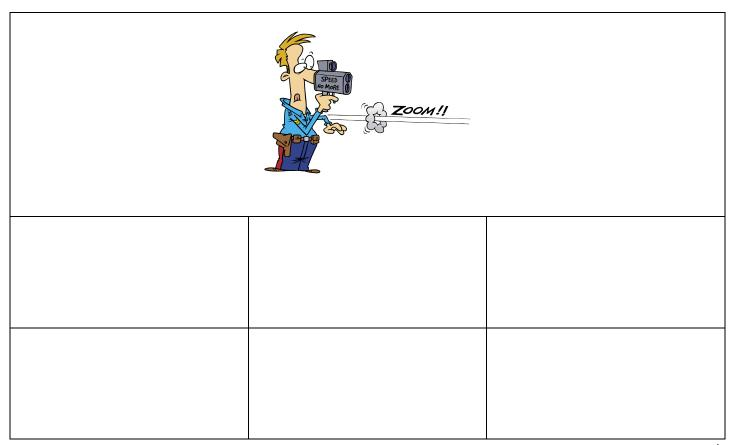
bloom

-oom Pictures and Words


-oom Pictures and Words

-oom Pictures and Words

Kaboom



-oom penny push



GIRLS				

-oom penny push







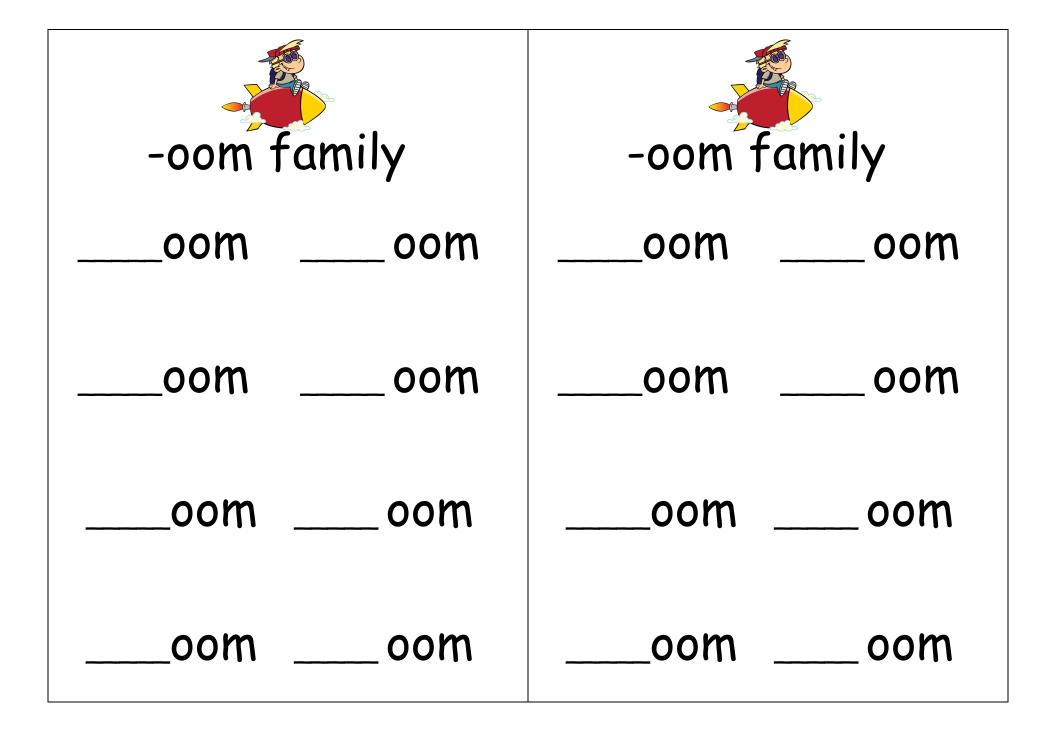




\_\_\_oom \_\_\_oom

oom oom

oom \_\_\_oom



#### What's it Worth? (oom)

(cut, spell, glue)

			0	0	m		1	1
Na sã			1	1	2		0	0
							1	1
							0	0
Zoom!							1	1
							0	0
							1	1

**Z** 7

**r** 

**r** 

**b** 5

9 |


m




#### Word Family (-oom)

bloom, boom, broom, doom, gloom, groom, loom, room, zoom, classroom, mushroom

Write sentences or a story with -oom words of your choice	) e.







My oom Book