Quilting: Stitch and Sew



Written by Cherry Carl
Artwork: www.art4crafts.com

Quilting: Stitch and Sew




Written by Cherry Carl
Artwork: www.art4crafts.com

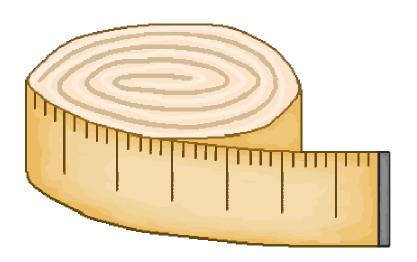


First you need to find lots of colorful fabrics that you like.

1

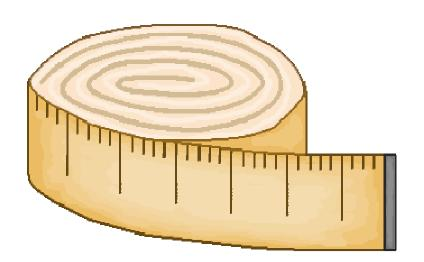


First you need to find lots of colorful fabrics that you like.




You will also need a good, strong measuring tape,

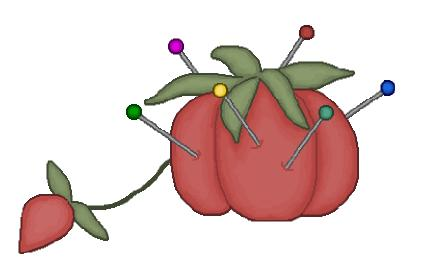
2



You will also need a good, strong measuring tape,

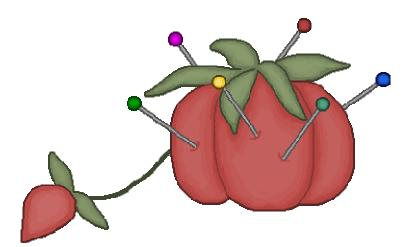






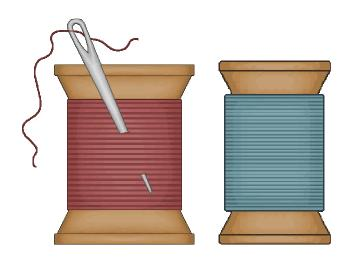
some pins and a pin cushion,

4



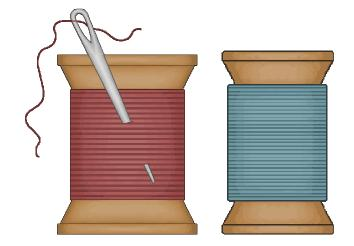
some pins and a pin cushion,

Λ



a needle and some thread,

5

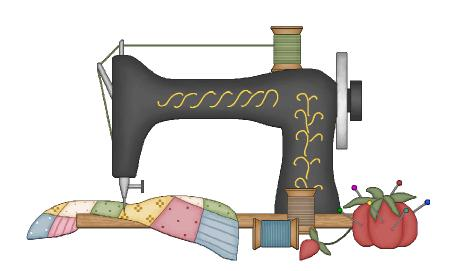


a needle and some thread,




and a sewing machine.

6




and a sewing machine.




You can make a quilt like this . . .

7




You can make a quilt like this . . .



or like this.

8



or like this.



Are you ready to make a quilt?

S



Are you ready to make a quilt?

Ç



