

Proceeds from the sales of this CD are dedicated to establishing and maintaining a scholarship fund and to the support of literacy for children and teachers.





Rainy Weather Word List

rain	boots	umbrella
storm	splash*	raincoat
mud	puddles	drops
clouds	thunder	lightning
cloudy	wet	pouring
rainbow	drizzle	raindrop
flood	inside	outside
sprinkle		



Wonderful Wet Weather Books!

Barrett, Judi. Cloudy with a Chance of Meatballs Crum, Shutta. Thunder-Boomer! Gliori, Debi. Stormy Weather McPhail, David. Big Brown Bear Goes to Town The Puddle Pfister, Marcus. The Rainbow Fish Polacco, Patricia. Thunder Cake Shannon, David. The Rain Came Down Shulevitz, Uri. Rain Rain Rivers Stewart, Melissa and Bergum, Constance. When Rain Falls Yee, Wong Herbert. Who Likes Rain?

It's a Rainy Day!

Sing Along Song (Row, Row, Row Your Boat) Cherry Carl Artwork: art4crafts.com

It's a rainy day,

Time for puddly play.

Squish! Squash! Squiggle! Squirt!

Under skies of gray.

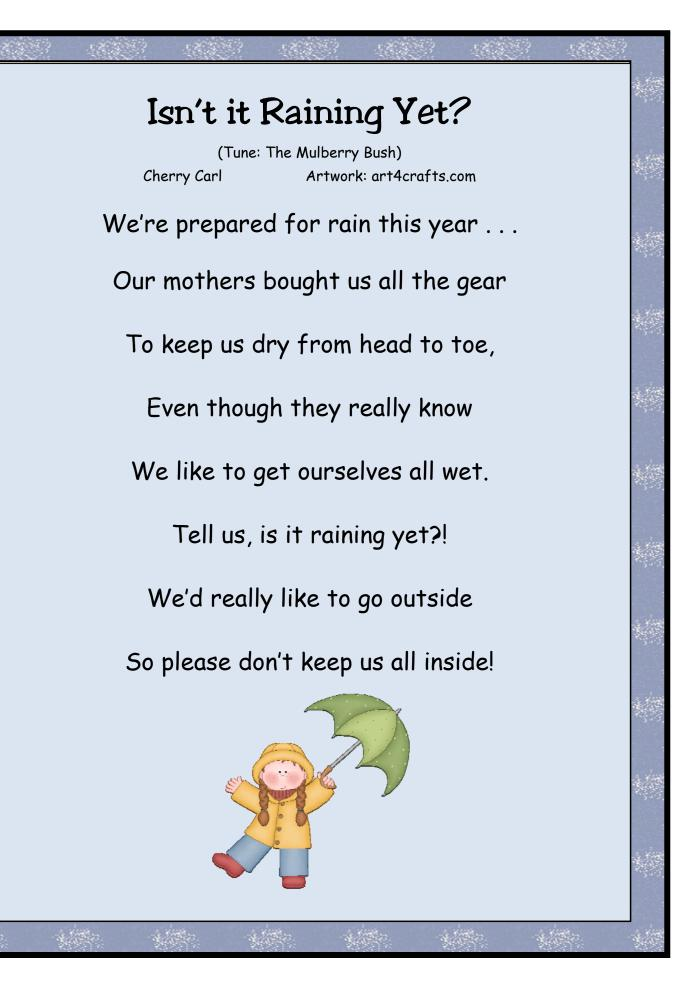
He squeezes mud between his toes,

Then in the tub he goes.

Squish! Squash! Squiggle! Squirt!

And then he changes clothes!





April Showers

Cherry Carl

Artwork: art4crafts.com

Plop! Plop! Plop on my rooftop! When do you think this rain will stop? I have my umbrella and my raincoat, too, But I want to know if it's really true That rainy days and April showers Really bring us May's new flowers!





		Rain Pour	
	 	 	 - - -
			<mark>-</mark>

				orld is bow!	$\sim 10^{-1}$
	 	 			\
	 	 			\
	 	 			\
10			Š. 1		

Look at each rainy weather picture and write a sentence in the space provided.



Look at each rainy weather picture and write a sentence in the space provided.





Cloze the Gap!

Read the following sentences. When you come to a blank space, use words from the word bank to fill in the blanks and make sense. Reread your sentences to double check your choices.

1.	1. I love to in the puddles after the rain.						
2.	Mom bought r	and boots.					
3.	Did you hear [.]	the	dur	ing the storm?			
4.	4. Yes, and I saw the, too.						
5.	5. Be sure to take your with you.						
6.	6. There was a beautiful in the sky after the ro						
7.	7. We had a and we have to fix the roof.						
8.	8. A strong storm with powerful winds is called a						
9.	9. Grandma had a in her basement.						
10.	.0. After a flood there is lots of left to clean up.						
11.	11. Our dog loves to run in the rain, but he gets very!						
12.	It's raining. It	'S	The old ma	n is snoring!			
	Word Bank						
	mud	rainbow	hurricane	lightning			
	pouring	splash	leak	wet			
	raincoat	flood	umbrella	thunder			

It's Raining! It's Pouring!

С	I	ο	u	d	w	e	+	С	р
j	V	×	m	u	d	У	h	q	u
Ι	С	†	b	k	Z	S	u	×	d
i	q	d	r	0	р	S	n	V	d
9	×	I	e	a	k	С	d	j	I
h	S	р	I	a	S	h	e	У	e
+	j	f	I	Ο	0	f	r	Z	С
n	V	r	a	i	n	b	0	W	q
i	С	У	k	z	×	0	j	+	V
n	q	r	+	S	h	0	W	e	r
9	×	Z	У	С	S	+	0	r	m
v	j	9	۵	I	ο	S	h	e	S
splasł	1	puddl	e	storm	•	mud		umbre	lla
thund	er	boots	5	lightni	ing	wet		rainbo	w
flood		drops	;	leak		galos	hes	showe	r

Suffix City in the Rain

Look at the root words on the left.

Use your magnetic letters to add *-s*, *-ed* and *-ing* to make new words. Drop the e before adding -ed and -ing. Write the new words in the boxes below. Many of the words have an irregular past tense. You may need to use your dictionary.

Root Word	-5	-ed	-ing
rain			
drip		dripped	
sprinkle			sprinkling
splash			
drizzle			
float			
leak			

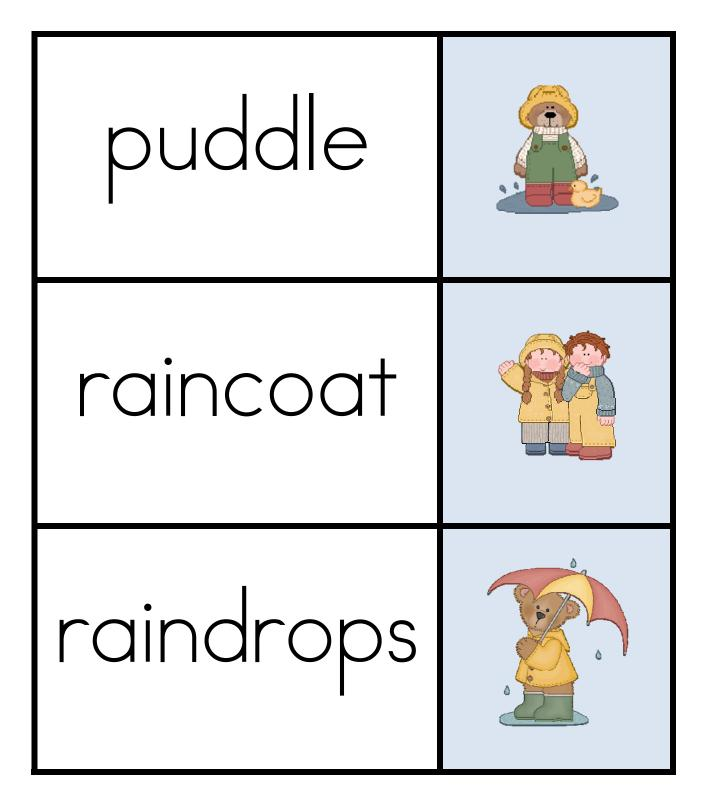


Suffix City Cloze

Use your Suffix City in the Rain worksheet to help you fill in the blanks below. Read the finished sentences to make sure they sound right.

1.	It was	last night.
2.	I could hear the rain	from the roof.
3.	Some people had	in their houses.
4.	My brother likes	in the puddles.
5.	Hehis lit	tle boat down the stream.
6.	My friend's roof was	during the rain.
7.	Drizzling is almost the same as	
8.	What do you like to do when it	?
9.	Rain was	into the open car window!
10.	A car	water on us as it went by.
		I love splashing in the puddles after it has rained!






Memory Game


Duplicate the cards on card stock and laminate for durability. Be sure to play this game with your students in small groups (2 or 3) before allowing them to play independently.

The purpose of this game is to make pairs following the traditional Memory or Concentration rules. The winner is the one with the most pairs. Children just love to play and to count the number of cards they accumulate during a game.
























Monday Tuesday Wedneday Truesday Friday Saturday Sunday Monday Tuesday Wedneday Truesday Friday Saturday 3 4 5 6 7 8 9 10 11 12 13 14 15 16 17 18 19 20 21 22 23 24 25 26 27 28 29 30
Sunday Monday Tuesday Thursday Priday Saturday Sunday Monday Tuesday Thursday Priday Saturday 3 4 5 6 7 8 9 10 11 12 13 14 15 16 17 18 19 20 21 22 23
Sunday Monday Tuesday Thursday Friday Saturday Sunday Monday Tuesday Thursday Friday Saturday 3 4 5 6 7 8 9 10 11 12 13 14 15 16 17 18 19 20 21 22 23
Sunday Monday Tuesday Wednesday Thursday Friday Saturday 3 4 5 6 7 8 9 10 11 12 13 14 15 16 17 18 19 20 21 22 23
Sunday Monday Tuesday Mursday Thursday Friday Saturday 3 4 5 6 7 8 9 10 11 12 13 14 15 16 17 18 19 20 21 22 23
Sunday Monday Tuesday Wednesday Thursday Priday Saturday 3 4 5 6 7 8 9 10 11 12 13 14 15 16 17 18 19 20 21 22 23
Sunday Monday Tuesday Wednesday Thursday Friday Saturday 1 1 2 3 4 5 6 7 8 9 10 11 12 13 14 15 16 17 18 19 20 21 22 23
$ \begin{array}{ c c c c c c c c c c c c c c c c c c c$
$ \begin{array}{ c c c c c c c c c c c c c c c c c c c$
$ \begin{array}{c ccccccccccccccccccccccccccccccccccc$
$ \begin{array}{ c c c c c c c c c c c c c c c c c c c$
$ \begin{array}{ c c c c c c c c c c c c c c c c c c c$
$ \begin{array}{ c c c c c c c c c c c c c c c c c c c$
$ \begin{array}{ c c c c c c c c c c c c c c c c c c c$
$ \begin{array}{ c c c c c c c c c c c c c c c c c c c$
$ \begin{array}{ c c c c c c c c c c c c c c c c c c c$
24 25 26 27 28 29 30
24 25 26 27 28 29 30
Notes:
0 0

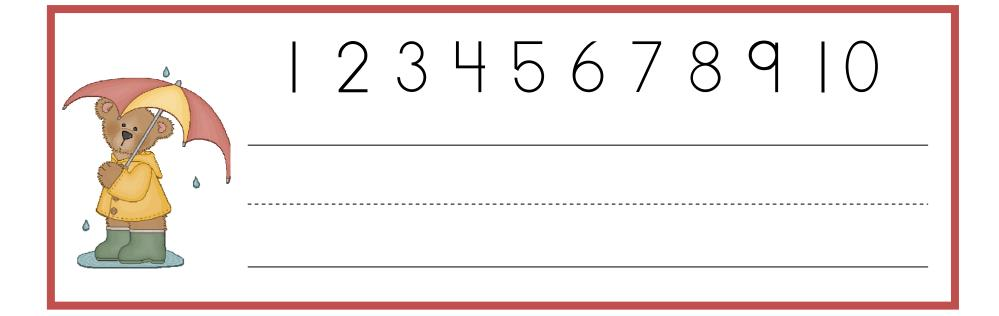
Rainy Weather Shape Books and Cards

Use the graphics on the following pages to create rakiny weather cards or shape books. Reproduce for your children on card stock and place white bond behind for usable inside pages. Use a matching colored sheet of card stock for the back. Tie with a thin ribbon at the top and cut out all of the sheets together.



















					0	
Dear						
		 				-
	an a		series series	en e		ne al anna an a


has successfully completed the

Rainy Weather Unit

 at
 a
 a
 a
 a
 a
 a
 a
 a
 a
 a
 a
 a
 a
 a
 a
 a
 a
 a
 a
 a
 a
 a
 a
 a
 a
 a
 a
 a
 a
 a
 a
 a
 a
 a
 a
 a
 a
 a
 a
 a
 a
 a
 a
 a
 a
 a
 a
 a
 a
 a
 a
 a
 a
 a
 a
 a
 a
 a
 a
 a
 a
 a
 a
 a
 a
 a
 a
 a
 a
 a
 a
 a
 a
 a
 a
 a
 a
 a
 a
 a
 a
 a
 a
 a
 a
 a
 a
 a
 a
 a
 a
 a
 a
 a
 a
 a
 a
 a
 a
 a
 a
 a
 a
 a
 a
 a
 a
 a
 a
 a
 a
 a
 a
 a
 a
 a
 a
 a







This book is sprinkled with good ideas!