

An Awesome Autobiographical Alliteration Activity



## Developed by Cherry Carl carl1404@msn.com Illustrated by Ron Leishman

https://www.teacherspayteachers.com/Store/Ron-Leishman-Digital-Toonage

## MEET THE MONSTERS!

## An Awesome Autobiographical Alliteration Activity

Read the descriptions written by the author. Discuss alliterative vocabulary.

Children choose a monster to name and describe using alliteration and using the following format. (Refer to the picture cards in the Open and Closed Sorting Packet.) Option: draw their own monster.

My name is:


Description:


I can be found:

My favorite activities:

Alternative activity: Post the pictures and children match them to the descriptions.









My Name: Breaking Brian Description: I have 3 teeth, 4 fingers, 2 horns and I'm brown. Location: browsing among breakables Activities: busy and bustling around with a broom



My Name: Winning Wilma Description: I'm blue and green with 1 eye, 3 teeth and 2 horns

Location: "Dancing with the Stars

Activities: working on my wonderful, winning waltz




My Name: Toy Testing Tommy Description: I'm dark green with purple horns, 3 teeth and a tail.

Location: Toy factories and toy stores

Activities: testing toys, trikes, tanks and trucks








My Name: Chomping Charlie Description: I'm purple and I have 6 fingers and teeth and no feet.

Location: Restaurants, kitchens and markets Activities: Chewing and chomping chocolate, chunks of cheese and chicken



```
My name is:
```

```
Description:
```

```
I can be found:
```

```
Favorite Activities:
```